SMALL TOOL INSTRUMENTS AND DATA MANAGEMENT

Mitutoyo

MICROMETER HEADS

MEASUREMENT AND PRECISION POSITIONING




MICROMETER HEADS

Mitutoyo started business in 1934 as a trailblazing micrometer manufacturer in Japan and celebrated the 80th anniversary of its foundation in October, 2014. Nowadays, Mitutoyo enjoys the confidence of many customers in various fields as a worldwide full-range manufacturer of precision measuring tools and instruments. Mitutoyo has manufactured micrometer heads since its foundation and established the main production plant at Onomi in Kochi Prefecture in 1977. Designed to mount on measuring instruments and precision fixtures, micrometer heads are used for various purposes including measurement, adjustment and positioning. Recent developments in technology have seen the micrometer head widely utilized in precise feeding devices and cross-travel

stages on laser instruments and manipulators, in addition to the usual duties on measurement jigs. In parallel with the application expansion, the customer's needs have increased. To meet customer demand, Mitutoyo provides standard micrometer heads with a choice of measuring range, stem type and body size. Furthermore, high-performance Digimatic Micrometer Head, 0.1mm spindle-pitch models (standard 0.5mm), etc., are now available for the new applications. Mitutoyo also provides customization services for special applications. Micrometer heads with customized spindle tips and precision leadscrews manufactured to customer specification can be supplied even in one-off quantities.

Kochi Mitutoyo Onomi Plant



Shiwa Production Department



Selection GuidePage 8

Physical characteristics and sizes are listed to aid rapid selection for any particular application. 2D/3D CAD data on heads may be downloaded if required.

Digimatic headsPage 12

Digital readout heads that can output measurement data in Digimatic format to enable incorporation into a process control system. Some models are waterproof to IP65 level.



Standard headsPage 16

Standard analog heads offer a choice of measuring range, stem type and body size to suit almost any application.



High Function headsPage 32


This type includes non-rotating spindle, quick-operating, fine-adjustment and locking-screw types.



Special Order headsPage 50

Small quantities of heads, even one-offs, can be supplied to meet a customer's specification of features such as type of spindle tip, thimble graduation, custom engraving, etc.


Micrometer Heads




Selection table

Measuring range	Main feature of head		Series	Page	
0 - 1mm /002 "	High-Function	Differential Screw Translator (Extra-Fine Feed) Type		110	32
0 - 2.5mm /005"	High-Function	Fine Spindle Feed of 0.25mm/rev	(11)	110	32
0 - 5mm /02"	High-Function Fine Spindle Feed of 0.1mm/rev (1)		(1)		33, 34
0 - 311111 /02	Standard	Ultra-small / Small Type	(5)		16, 17
	Standard	Locking-screw Type	(2)		36 - 38
	High-Function	Fine Spindle Feed of 0.1mm/rev	(1)	148	33, 34
0 - 6.5mm /025"	High-Function	Ultra-small / Small Type Ultra-small / Small Type (5)			35
	Standard				16, 17
	Standard	Short Body with Choice of Thimble Diameter (6)			18, 19
0 - 10mm	High-Function	Large Thimble Type for Fine Feed (13)		152	41, 42
	Standard	Locking-screw Type	(2)	148	36 -38
		Fine Spindle Feed of 0.25mm/rev		140	35
0 - 13mm /05"	High-Function	Fine Spindle Feed of 0.25mm/rev	(11)	110	32
0 - 1311111 /05		Short Body with Choice of Thimble Diameter (6)			18, 19
	Standard Short Body with Choice of Thimble Diameter (3)		(3)	148	20, 21
	Jianuaru	Small Standard Type with Zero-adjustable Thimble (10)			22, 23











Measuring range		Main feature of head		Series	Page
	High-Function	Non-rotating Spindle Type	(8)	153	39
0 - 15mm /05"	High-Function	Quick Spindle Feed of 1mm/rev	(4)	152	40
	Standard	Small Standard Type with Carbide-Tipped Spindle	(9)	149	24, 25
	Digimatic			350	12 - 15
		Non-rotating Spindle Type	(8)	153	39
		Quick Spindle Feed of 1mm/rev			40
	High-Function	Large Thimble Type for Fine Feed		152	41, 42
0 - 25mm /0- 1"	nigii-ruiictioii	XY-Stage type	(14)		43
		Fine Graduation and High Accuracy		153	45
		Digit Counter type		250	45
	Standard	Medium-sized Standard Type	(7)	150	26-28
	Standard	Medium-sized Standard Type with 8mm diameter spindle		151	29-31
	Digimatic		(15)	164	12-15
	Quick Spindle Feed of 1mm/rev		152	40	
0 - 50mm /0- 2"	High-Function	Large Thimble Type for Fine Feed		152	41, 42
		Non-rotating Spindle and Large Thimble		197	44
	Standard	Medium-sized Standard Type with 8mm diameter spindle	(12)	151	29-31

How to View This Catalog

Specify this number when ordering

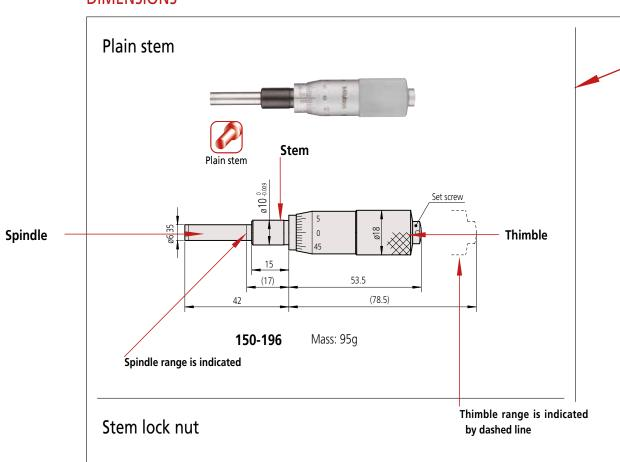
Metric									
Order No.	Range	Accuracy	Stem dia.	Stem	Spindle end	Special features			
150-192				Plain					
150-191				W/ clamp nut	Flat				
150-209		Plain* W/ damp nut*			Plain*	(carbide tip)	Standard		
150-210			1	Standard					
150-801				Plain	Spherical (SR4)				
150-802				W/ clamp nut	(carbide tip)				
150-821				Plain	, , , , , , , , , , , , , , , , , , ,	Dayarea raadina			
150-822				W/ clamp nut		Reverse reading			
150-190				Plain	1				
150-189				7	W/ clamp nut	1	W/vernier		
150-183**				Plain*	Flat (carbide tip)	(0.001mm)			
150-184	0 2Emm	±2μm 1	ımı + /। im mm	W/ clamp nut*		(carbide tip)			
150-196	0 - 2311111			Plain					
150-195				W/ clamp nut		w/o ratchet stop			
150-211				Plain*		1			W/O fatchet stop
150-212				W/ clamp nut*					
150-219				Plain	Flat	Long spindle			
150-220						W/ clamp nut		J 1	
150-803**				Plain*	Spherical (SR4)	Standard			
150-804**				W/ damp nut*	(carbide tip)	Stariuaru			
150-823**				Plain*	Flat	Reverse reading			
150-824**				W/ damp nut*	(carbide tip)	neverse reduling			
150-223**				Plain*	Flat	Long spindle			
150-224**				W/ clamp nut*	riat	Long spinule			

150-224**			W/ clamp nut*	
اعمل مانسال المحاد	** mad	0 +0 0	rdor modo	_

Inch	ı						
Order No.	Range	Accuracy	Stem dia.	Stem	Spindle end	Special features	
150-208				Plain			
150-207				W/ clamp nut	Flat		
150-213**				Plain*	(carbide tip)	Standard	
150-214**				W/ clamp nut*		Stariuaru	
150-811				Plain	Spherical (SR4)		
150-812				W/ clamp nut	(carbide tip)	7	
150-831				Plain		Reverse	
150-832				W/ clamp nut			graduation
150-206	0 - 1"/	±.0001"/	.375"/	Plain		W/vernier	
150-205**	0 - 25.4mm	±0.003mm	9.525mm	W/ clamp nut		(.0001")/	
150-215**				Plain*	Flat	(0.003mm)***	
150-216**				W/ clamp nut*	(carbide tip)	(0.00311111)	
150-198				Plain			
150-197				W/ clamp nut		w/o ratchet stop	
150-217**				Plain*		W/O ratchet stop	
150-218**				W/ clamp nut*			
150-221**				Plain	Flat	Long spindle	
150-222**				W/ clamp nut	ilat	Long spiritie	

^{*} with spindle lock ** made-to-order models *** graduation in inch only

DIMENSIONS





Most popular small micrometer heads with a measuring range of 25mm. The wide variety of models enables a good match to the application to be achieved.

SPECIFICATIONS

- Measuring range 0 25mm
 Resolution: 0.01mm
 (0.001mm for mode)
 with appears.
- with vection)

 Accuracy: #2jm

 Measuring face: Material: Alloy tool st
 - (Only long spindle mode is alloy tool steet) Hardness 3016FC or 10 (Only long spindle mode is 60FRC or move) Lapped
- Lapped

 Scale finishing: Satin-chrome plated

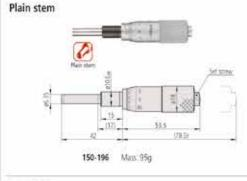
Order No.	Pange	Aronny/Streeth	Stem	Spode ett	Scool linta
150-192			Plan	CASSAGE II	
150-191			Wildere nut	Bat	
150-209			Plain*	(catide to)	Standard
150-210			Widegraff		Spienett
150-801			Plain	Spirita S4	
150-802			Widoms nut	100010	
150-821			Plain		Reverse
150-822			Windows nut	9	/exding:
150-190			Plain		Whemer (0.001mm)
150-189			Widelens		
150-183**			-Ban*	But	
150-184	D. Week	±2µm 10mm	The second second	itabide to	
130-130	N CARRIED	Teline Line	Plain	25.4-10.4160	
150-195			Wildersp hut		Webstatche
150-211			Plain*		:5700
150-212			With the Text		100
150-219			Plain	Rat	Leng solid
150-220			W damp nut	1776AAA	and due
150-803**			Plain*	Schercal DRA	Stanoard
150-804**			Widow W	cablete	200000
150-823**			Plain*	Hat	ENUSE
150-824**			Wilster	(catide to)	189210
150-223**			Plain*	Hat	Long saindi

Inch Order No. 150-208 150-207 150-213 Widness: Plain* Flat (ra/bide-to) 150-213 150-214 150-811 150-812 150-831 150-832 Standard Widing Not Plain Widing Not Plain 150-832 150-206 150-206 150-205***0 - 25.4mm ±0.003mm 9.525mm W Limpton Pain* distribution 150-215** 150-216** 150-198 (0.003mm)*** 150-197 150-217 150-218 150-221 Witing to Plain* als satisfied stop Horport Plain Impairde 150-222

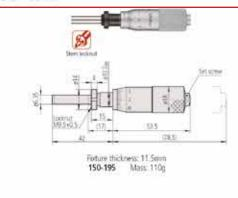
* with spinote look. ** mad

DIMENSIONS

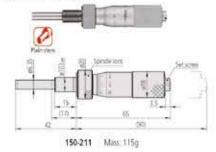
tandard heads



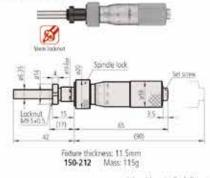
Stem locknut



Plain stem and spindle lock



Stem locknut and spindle lock



(): with spindle fully retracted

Unit: mm

CAD download service at Mitutoyo web site

20 CAD data can be downloaded at our web site. For details, refer to page 10,

26

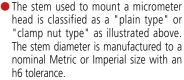
Selection Guide

Key factors in selecting a micrometer head are the measuring range, spindle face, stem, graduations, thimble diameter, etc.

Stem

Plain stem

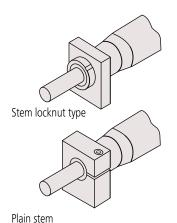




- The clamp nut stem allows fast and secure clamping of the micrometer head. The plain stem has the advantage of wider application and slight positional adjustment in the axial direction on final installation, although it does requires a split-fixture clamping arrangement or adhesive fixing.
- General-purpose mounting fixtures are available as optional accessories.

Stem locknut type






Screw clamp



If a micrometer head is used as a stop it is desirable to use a head fitted with a spindle lock so that the setting will not change even under repeated shock loading.



Measuring Face

Flat face

Spherical face



Anti-rotation device



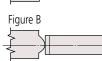
A flat measuring face is often specified where a micrometer head is used in measurement applications.

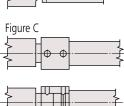
When a micrometer head is used as a feed device, a spherical face can minimize errors due to misalignment (Figure A). Alternatively, a flat face on the spindle can bear against a sphere, such as a carbide ball (Figure B).

A non-rotating spindle type micrometer head or one fitted with an anti-rotation device on the spindle (Figure C) can be used if a twisting action on the workpiece must be avoided.

If a micrometer head is used as a stop then a flat face both on the spindle and the face it contacts provides durability.







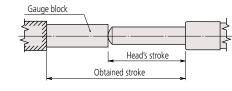
Measuring Range (Stroke)

When choosing a measuring range for a micrometer head, allow an adequate margin in consideration of the expected measurement stroke. Six stroke ranges, 5 to 50mm, are available for standard micrometer heads.

Even if an expected stroke is small, such as 2mm to 3mm, it will be cost effective to choose a 25mm-stroke model as long as there is enough space for installation. If a long stroke of over 50mm is required, the concurrent use of a gauge block can extend the effective measuring range. (Figure D)

In this guide, the range (or stroke end) of the thimble is indicated by a dashed line. For stroke ends, consider the thimble as moving to the position indicated by the line when designing the jig.

Figure D







Non-Rotating Spindle

 A non-rotating spindle type head does not exert a twisting action on a workpiece, which may be an important factor in some applications.



Ultra-fine Feed Applications

 Dedicated micrometer heads are available for manipulator applications, etc., which require ultra-fine feed or adjustment of spindle

Thimble Diameter

● The diameter of a thimble greatly affects its usability and the "fineness" of positioning. A small-diameter thimble allows quick positioning whereas a large-diameter thimble allows fine positioning and easy reading of the graduations. Some models combine the advantages of both features by mounting a coarse-feed thimble (speeder) on the large-diameter thimble.



Spindle Thread Pitch

- The standard type head has 0.5mm pitch.
- 1mm-pitch type: quicker to set than standard type and avoids the possibility of a 0.5mm reading error. Excellent load-bearing characteristics due to larger screw thread.
- 0.25mm or 0.1mm-pitch type
 This type is the best for fine-feed or fine-positioning applications.



Constant-force Device

A micrometer head fitted with a constant-force device (ratchet or friction thimble) is recommended for measurement applications.

If using a micrometer head as a stop, or where saving space is a priority, a head without a ratchet is probably the best choice.



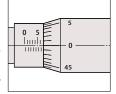
Micrometer head with constant-force device



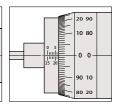
Micrometer head without constant-force device (no ratchet)

Graduation Styles

- Care is needed when taking a reading from a mechanical micrometer head, especially if the user is unfamiliar with the model.
- The "normal graduation" style, identical to that of an outside micrometer, is the standard. For this style the reading increases as the spindle retracts into the body.
- On the contrary, in the "reverse graduation" style the reading increases as the spindle advances out of the body.
- The "bidirectional graduation" style is intended to facilitate measurement in either direction by using black numerals for normal, and red numerals for reverse, operation.
- Micrometer heads with a mechanical or electronic digital display, which allow direct reading of a measurement value, are also available. These types are free from misreading errors. A further advantage is that the electronic digital display type can enable computer-based storage and statistical processing of measurement data.







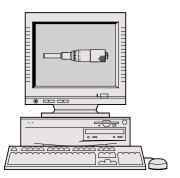
Bidirectional

CAD Data Download for Micrometer Heads

2D/3D CAD data files* of the micrometer heads described in this catalog are available for download from the Mitutoyo home page. The data is supplied in formats common to most CAD systems.

To download, access the "Micrometer Heads" section under "Product Information" and then follow the procedure given below.

2D geometric data: DXF 3D geometric data: IGS / STP



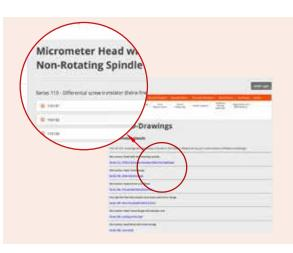
Mitutoyo home page http://www.mitutoyo.eu

How to download:





Page of product information list Click the [2D-CAD Download] or [3D-CAD Download] button for the desired product.





A model listing window will open. Click on the product you wish.





3

Please fill in the form to start download. Click the [Download Document] button and then click the [Save] button.

^{*} For some models only 2D data files are available.



Contents/Index

Contents

Digimatic heads	Page
Series 164/350 Digimatic	
Micrometer Heads · · · · · 12	~15

Standard heads
Series 148 Ultra-Small Type · · · · · 16, 17
Series 148 Short Body with Choice
of Thimble Diameter · · · · · · 18, 19
Series 148 Small Standard Type · · · · · 20, 21
Series 148 Standard Type in Small Size
with Zero-adjustable Thimble \cdots 22, 23
Small Standard Type
with Carbide-tipped Spindle · · · · · · 24, 25
Series 150 Medium-sized
Standard Type $\cdots 26 \sim$ 28
Series 151 Medium-sized Standard Type
with 8mm Diameter Spindle 29~31

● High Function heads Page
Series 110 Differential Screw Translator
(Extra-Fine Feed) Type · · · · · 32
Series 148 Fine Spindle Feed
of 0.1mm/rev · · · · · · 33, 34
Series 148 Fine Spindle
Feed of 0.25mm/rev35
Series 148 Locking-screw Type \cdots 36 \sim 38
Series 153 Non-rotating Spindle Type · · · · 39
Series 152 Quick Spindle Feed of 1mm/rev 40
Series 152 Large Thimble Type
for Fine Feed · · · · · 41, 42
Series XY-Stage Type · · · · · 43
Series 197 Non-rotating Spindle
and Large Thimble · · · · · · 44
Series 153 Fine Graduation
and High Accuracy · · · · · 45
Digit Counter Type · · · · · 46
Precision Leadscrews · · · · · 46

Special Order heads	Page
Micrometer Head Mounting Fixtures •	47, 48
Guidelines for Self-made Fixtures · · · ·	• • 49
Static Load Test for Micrometer Heads •	49
Custom-built Products	
(Product Example Introductions) · · · · ·	50,51

• Applications index

• Digimatic heads

Rotating spindle type with digital display for easy reading in poorly lit locations or where high resolution is needed ••••12~15

Standard heads

Lowest cost heads with a wide choice of stroke and size to suit almost any application. Stroke x Total length x Thimble Diameter (mm)

	Pag	ge
5×32×6 · · · · · · · · · · · · · · · · · · ·	16,	17
6.5×37×9.3 · · · · · · · · · · · · · · · · · · ·		17
6.5×42×15/20/29 · · · · · · ·		19
13×55×15/20/29 · · · · · · ·		19
	20,2	
13×62×13 · · · · · · · · · · · · · · · · · · ·	22,7	23
15×75.5×15 · · · · · · · · · · · · · · · · · · ·	24,2	25
25×120.5×18 · · · · · · · · · · · · · · · · · · ·	·····26~2	28
	29~3	
50×191×21 · · · · · · · · · · · · · · · · · · ·	·····29~	31

• High Function neads Page
• 10-20X finer feed than standard for ultra-precise positioning · · · · · · · 32
• 5X finer feed than standard provides very precise positioning • • • • • • 33, 34
• 2X finer feed than standard provides precise positioning • • • • • • • • • 35
• Convenient thumbscrew is provided for where spindle is frequently locked/unlocked 36-38
Non-rotating spindle type for where twisting effect of spindle is undesirable \cdots 39
$ullet$ 2X faster feedrate than standard provides quicker feeding/positioning \cdots 40
Large thimble type provides higher resolution and readability than standard types • 41, 42
Large thimble type with special graduation scheme and quick
zero-setting ring to suit XY-stage operation · · · · · · · · · · · 43
• 2X more range and feedrate than standard with non-rotating spindle
for where twisting effect of spindle is undesirable · · · · · · · · · · 44
Large thimble, non-rotating spindle type provides higher accuracy
and resolution than standard types for high-accuracy applications $\cdots\cdot45$
• Mechanical counter type for easy digital reading to 0.01mm resolution
with graduated sleeve for finer work



Series 164/350 **Digimatic Micrometer Heads**

Data output and digital reading make this type ideal for integrating into SPC systems.

SPECIFICATIONS

- Measuring face Material: Carbide tip Hardness: 90HRA or more Lapped
- Scale finishing: Satin-chrome plated
- Fixture thickness: 11.5mm (recommended)

The large-character LCD enables easy, error-free reading of measurements to 0.001mm resolution. The spindle feeds at the standard rate of 0.5mm/rev.

Metric	ı						
Order No.	Range	Resolution	Accuracy**	Stem	Stem dia	Spindle end	Graduation features
164-163	0 - 50mm	_	±3µm	Plain	18mm		_
350-251-30				Fidili		Flat (carbide tip)	
350-252-30				W/ clamp nut	10mm		
350-253-30		W	Plain	1011111	Spherical (SR4)		
350-254-30				W/ clamp nut		(carbide tip)	
350-281-30*	0 - 25mm	0.001mm	±2µm	Plain		Flat (carbide tip)	Standard
350-282-30*				W/ clamp nut			
350-283-30*				Plain	12mm	Spherical (SR4)	
350-284-30*				W/ clamp nut		(carbide tip)	
350-261-30*				Plain		Flat	

^{*} IP65 dust/water protection type

^{**} Excluding quantizing error

Inch/Metric	_						
Order No.	Range	Resolution	Accuracy**	Stem	Stem dia	Spindle end	Graduation features
164-164	0 - 2"/ 0 - 50.8mm		±.00015"/ ±0.004mm	Plain	0.709"/ 18.009mm	Flat (carbide tip)	_
350-351-30 350-352-30	_			W/ clamp nut	0.375"/	riat (carbide tip)	
350-353-30 350-354-30	0 - 1"/	.00005"/ 0.001mm		Plain W/ clamp nut	9.525mm	Spherical (SR4) (carbide tip)	
350-381-30* 350-382-30*	0 - 25.4mm		±0.003 mm	Plain W/ clamp nut	0.5"/	Flat (carbide tip)	Standard
350-383-30*				Dlain	0.5 /	Sphorical (SRA)	

Plain

W/ clamp nut

Plain

12.7mm

Spherical (SR4)

(carbide tip)

Flat

350-383-30*

350-384-30*

350-361-30*

** Excluding quantizing error Note: Stem diameter of IP65 type is 12mm.

DIMENSIONS



Electrical Specifications

	Series 164	Series 350					
Power supply	SR44 (2 pcs.), Order No. 938882	SR44 (1 pc), Order No. 938882					
Battery life	Approx. 1.8 years under normal use	Approx. 2.4 years under normal use					
Scale type	Electromagnetic indu	Electromagnetic induction rotary encoder					
Quantizing error	±1 c	ount					

(): with spindle fully retracted

IP65 dust/water protection type

IP Codes

Level 6: Dustproof.

No ingress of dust allowed. Level 5: Protected against water jets.

Water projected in jets against the enclosure from any direction shall have no harmful effects.

Accuracy Quantizing error: Excluding ±1 count Power supply for Series 350 SR44 (1 pc), Order No. 938882

(The supplied batteries are used for the monitor)

Power supply for Series 164

SR44 (2 pcs.), Order No. 938882

(The supplied batteries are used for the monitor)

Functions

Origin point setting (ABS measurement system): Resets the ABS origin at the current spindle position to the minimum value of the measuring range and switches to ABS mode. **Zero-setting** (INC measurement system):

A brief press on the ZERO/ABS button sets display to zero at the current spindle position and switches to the incremental (INC) measuring mode. A longer press resets to the ABS

Data output:

Equipped with output port for transferring measurement data to a Statistical Process Control (SPC) and measurement system. **Auto power ON/OFF**:

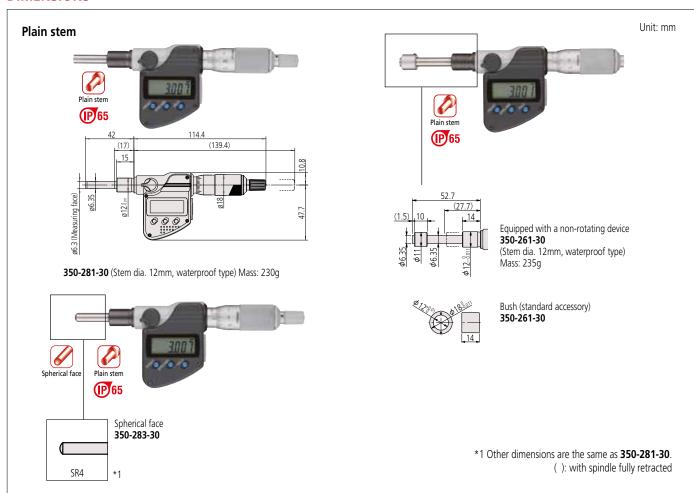
The reading on the LCD disappears after this instrument is idle for about 20 minutes, but the reading and measurement mode are retained. Turning the spindle causes the reading on the LCD to reappear.

Error alarm:

In case of an overflow on the LCD or a computing error, an error message appears on the LCD and the measuring function stops. This prevents an instrument from giving an erroneous reading. Also, when the battery voltage drops to a certain level, the low-batteryvoltage alarm annunciator appears well before the micrometer becomes unusable.

Optional accessories							
Connecting cables for Series 164							
DIGIMATIC Cable 1m	959149						
DIGIMATIC Cable 2m	959150						
USB Input Tool Direct (2m)	06ADV380C						
Connecting cable U-WAVE-T	02AZD790C						
Connecting cable U-WAVE-T foot switch type	02AZE140C						
Connecting cables for 350 series							
DIGIMATIC Cable 1m	05CZA662						
DIGIMATIC Cable 2m	05CZA663						
USB Input Tool Direct (2m)	06ADV380B						
Connecting cable U-WAVE-T	02AZD790B						
Connecting cable U-WAVE-T foot switch type	02AZE140B						

DIMENSIONS

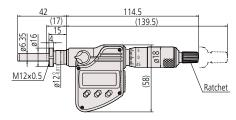


CAD download service at Mitutoyo web site

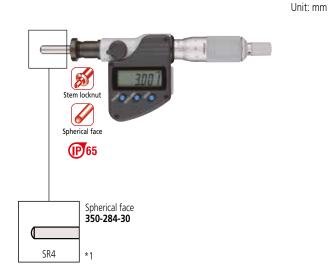
DIMENSIONS

Stem locknut





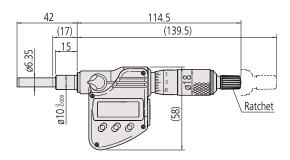
Fixture thickness: 11.5mm **350-282-30** (Stem dia. 12mm, equipped with locknut, waterproof type) Mass: 230g




*1 Other dimensions are the same as **350-282-30**. (): with spindle fully retracted

Plain stem



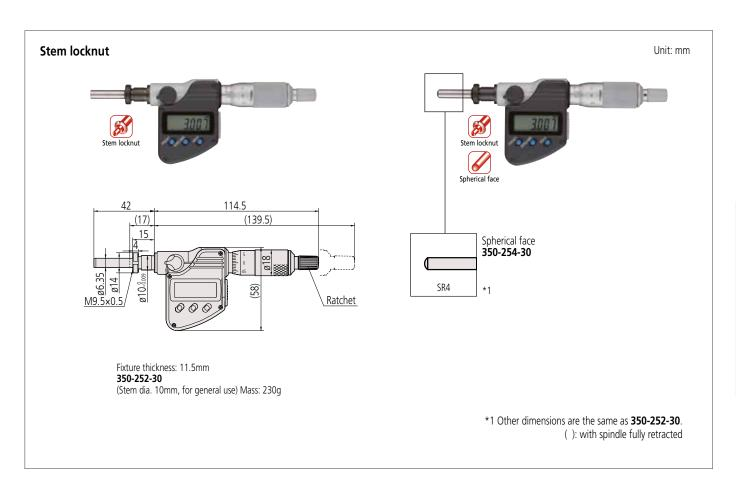


350-251-30 (Stem dia. 10mm, for general use) Mass: 230g



*2 Other dimensions are the same as **350-251-30**. (): with spindle fully retracted

CAD download service at Mitutoyo web site



Series 148 **Micrometer Heads**

Small/Ultra-small Type

Miniature micrometer heads ideal for applications where space is extremely limited.

SPECIFICATIONS

Measuring range: 0 - 5mm 0 - 6.5mm

Resolution: 0.02mm 0.01mm

Accuracy: ±5µm

Measuring face: Material: Alloy tool steel
 Hardness: 60HRC or more

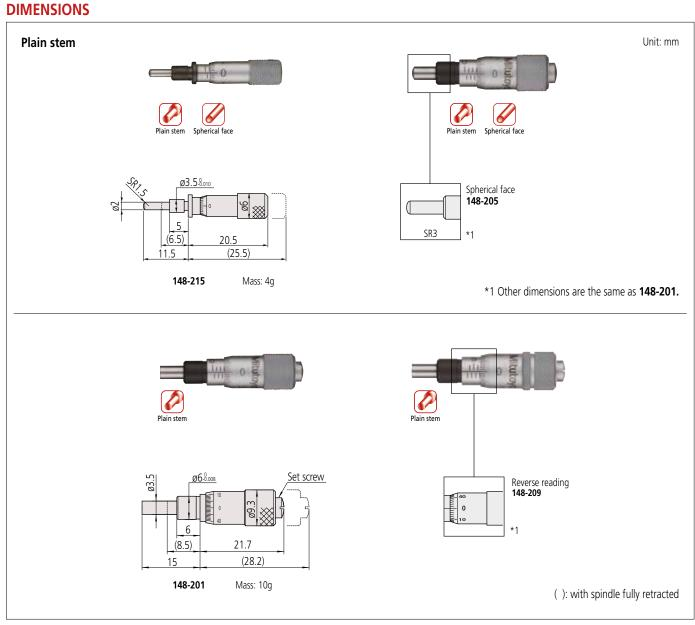
Lapped

Scale finishing: Satin-chrome plated

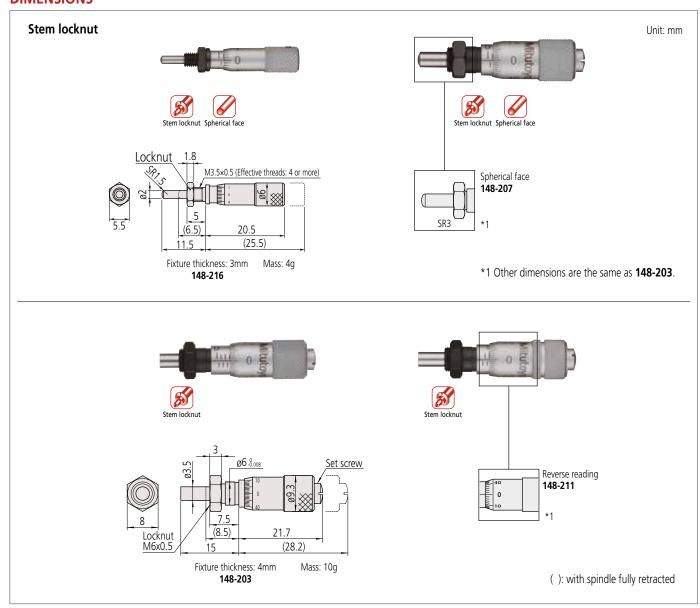
Metric	_					
Order No.	Range	Accuracy	Stem dia.	Stem	Spindle end	Graduation
148-215	0 - 5mm		3.5mm	Plain	Spherical (SR1.5)	Standard Reverse reading
148-216	0 - 3111111		3.311111	W/ clamp nut	Spriencai (Six1.5)	
148-201			6mm	Plain	Flat	
148-203		±5µm		W/ clamp nut	Flat	
148-205	0 - 6.5mm	Ξ Σμιιι		Plain	Spherical (SR3)	
148-207	0 - 0.311111		OIIIII	W/ clamp nut	Sprierical (SNS)	
148-209				Plain	Flat	
148-211				W/ clamp nut	i iat	

Inch	ı					
Order No.	Range	Accuracy	Stem dia.	Stem	Spindle end	Graduation
148-217	02"/		.156"/	Plain	Spherical (SR1.5)	
148-218	0 - 5.08mm	3.962mm		W/ clamp nut	Spriencai (Sivi.3)	
148-202				Plain	Flat	Standard
148-204		±.00025"/		W/ clamp nut	l lat	
148-206	025"/	± 0.006mm		Plain	Spherical (SR3)	
148-208	6.35mm		6.35mm	W/ clamp nut	Sprierical (SNS)	
148-210*				Plain	Flat	Reverse reading
148-212*				W/ clamp nut	l idl	neverse reduing

^{*} made-to-order models



DIMENSIONS



CAD download service at Mitutoyo web site

Series 148
Micrometer Heads

Short Thimble with Choice of Diameter

The short thimble design with good stroke enables incorporation in equipment where space is limited. Three model variations offer a choice of thimble diameter for best match to the application.

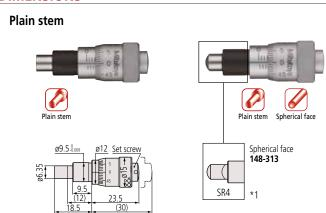
SPECIFICATIONS

- Measuring range: 0 6.5mm0 13mm
- Resolution: 0.01mmAccuracy: ±2µm
- Measuring face: Material: Alloy
 - tool steel Hardness: 60HRC or more Lapped
- Scale finishing: Satin-chrome plated

Metric						
Order No.	Range	Accuracy	Stem dia.	Stem	Spindle end	Special features
148-301 148-302				Plain W/ clamp nut		15mm thimble dia.
148-303 148-304	0 - 6.5mm		9.5mm	Plain W/ clamp nut		20mm thimble dia.
148-305 148-306	0.511111			Plain W/ clamp nut		29mm thimble dia.
148-313				Plain W/ clamp nut		15mm thimble dia.
148-307 148-308	0 - 13mm			Plain W/ clamp nut		15mm thimble dia.
148-309 148-310				Plain W/ clamp nut	Flat	20mm thimble dia.
148-311 148-312				Plain W/ clamp nut		29mm thimble dia.

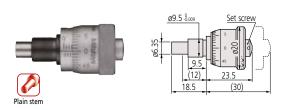
Inch						
Order No.	Range	Accuracy	Stem dia.	Stem	Spindle end	Special features
148-351 148-352 148-353 148-354 148-355 148-356	025"/ 6.35mm	±.0001"/	.375"/	Plain W/ clamp nut Plain W/ clamp nut Plain W/ clamp nut	Flat	.59" thimble dia./ 14.986mm .79" thimble dia./ 20.066mm 1.14" thimble dia./ 28.956mm
148-357 148-358 148-359 148-360 148-361 148-362	05"/ 12.7mm	±0.003mm	9.525mm	Plain W/ clamp nut Plain W/ clamp nut Plain W/ clamp nut	Tiat	.59" thimble dia./ 14.986mm .79" thimble dia./ 20.066mm 1.14" thimble dia./ 28.956mm

DIMENSIONS

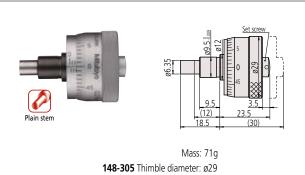


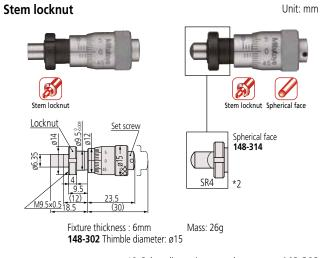
Mass: 26g **148-301** Thimble diameter: ø15

*1 Other dimensions are the same as 148-301.

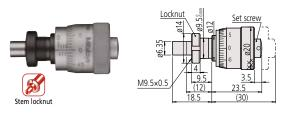


Mass: 39g **148-303** Thimble diameter: ø20

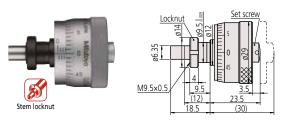




*2 Other dimensions are the same as 148-302.



Fixture thickness : 6mm Mass: 39g **148-304** Thimble diameter: ø20



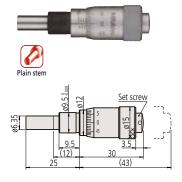
Fixture thickness : 6mm Mass: 71g **148-306** Thimble diameter: ø29

(): with spindle fully retracted

Unit: mm

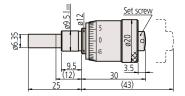
DIMENSIONS





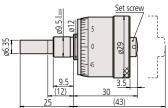
Mass: 35g **148-307** Thimble diameter: ø15





Mass: 55g **148-309** Thimble diameter: ø20

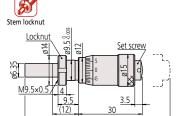




Mass: 103g **148-311** Thimble diameter: ø29

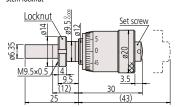
Stem locknut





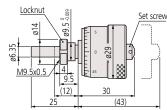
Fixture thickness : 6mm Mass: 35g **148-308** Thimble diameter: ø15





Fixture thickness : 6mm Mass: 55g **148-310** Thimble diameter: ø20





Fixture thickness : 6mm Mass: 103g **148-312** Thimble diameter: ø29

(): with spindle fully retracted

CAD download service at Mitutoyo web site

Series 148

Micrometer Heads

Small Standard Type

A small, popular, 13mm-stroke standard micrometer head offering many useful variations including a reverse reading option.

SPECIFICATIONS

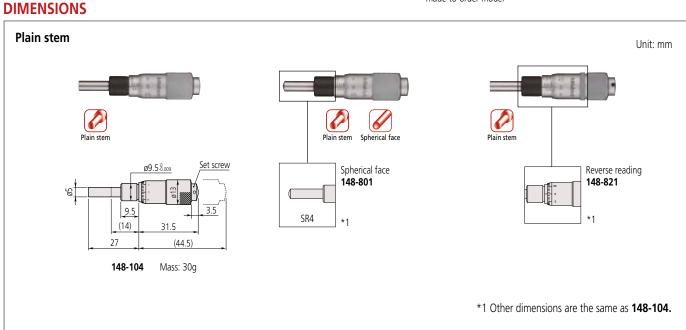
- Measuring range: 0 13mm
- Resolution: 0.01mm Accuracy: $\pm 2\mu m$
- Measuring face: Material: Alloy tool steel Hardness: 60HRC or more
 - Lapped
- Scale finishing: Satin-chrome plated

Metric						
Order No.	Range	Accuracy	Stem dia.	Stem	Spindle end	Graduation
148-104				Plain		
148-103				W/ clamp nut	Flat	
148-121				Plain*	Flat	Standard
148-120				W/ clamp nut*		
148-801				Plain	Spherical (SR4)	
148-802	0 - 13mm	±2µm		W/ clamp nut		
148-803	0 - 13111111	±zμιιι		Plain*		
148-804				W/ clamp nut*		
148-821				Plain		
148-822				W/ clamp nut	Flat	Reverse
148-823				Plain*	TIAL	reading
148-824				W/ clamp nut*		

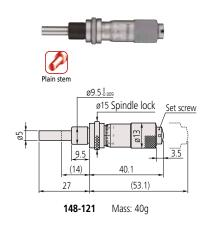
^{*} with spindle lock

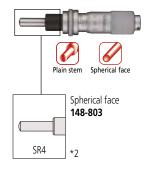
Inch						
Order No.	Range	Accuracy	Stem dia.	Stem	Spindle end	Graduation
148-112				Plain		
148-111**				W/ clamp nut	Flat	
148-123				Plain*	l lat	
148-122				W/ clamp nut*		Standard
148-811				Plain		Stariuaru
148-812	05"/	±.0001"/	.375"/	W/ clamp nut	Spherical	
148-813	0 - 12.7mm	±0.003mm	9.525mm	Plain*	(SR4)	
148-814				W/ clamp nut*		
148-831				Plain		
148-832				W/ clamp nut	Flat	Reverse
148-833				Plain*	Tial	reading
148-834				W/ clamp nut*		

^{*} with spindle lock



Plain stem and spindle lock



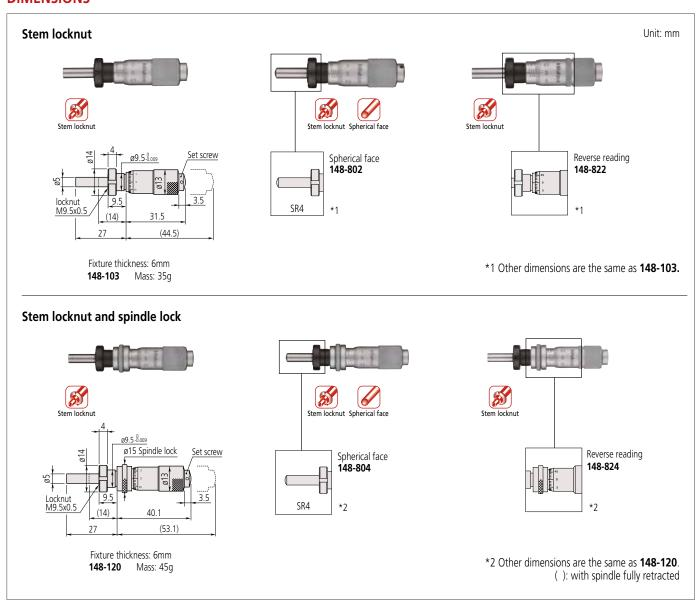




*2 Other dimensions are the same as **148-121**. (): with spindle fully retracted

^{**} made-to-order model

DIMENSIONS



CAD download service at Mitutoyo web site

Series 148 **Micrometer Heads**

Small Thimble Diameter Standard Type

A small, 13mm-stroke standard micrometer head with zero point adjustment on the thimble. Variations include a reverse reading option and an all-stainless-steel model.

Inch

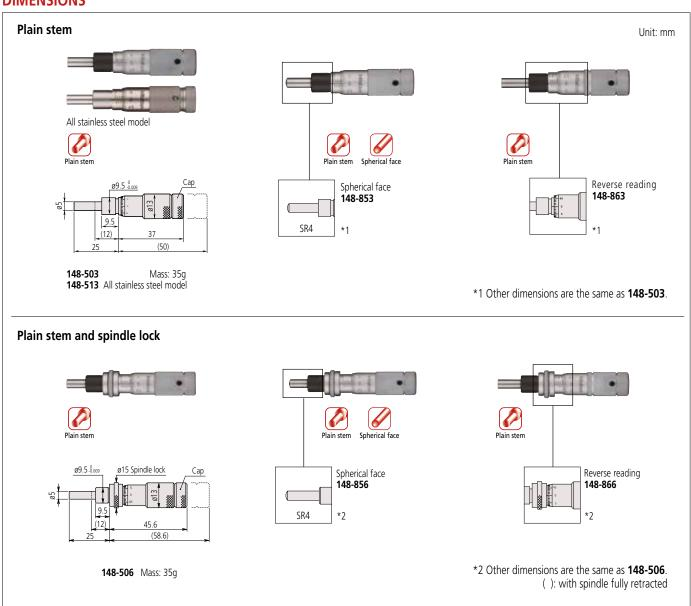
SPECIFICATIONS

- Measuring range: 0 13mm Resolution: 0.01mm
- Accuracy: $\pm 2\mu m$ Measuring face: Material: Alloy
- tool steel Hardness: 60HRC or more Lapped
- Scale finishing: Satin-chrome plated

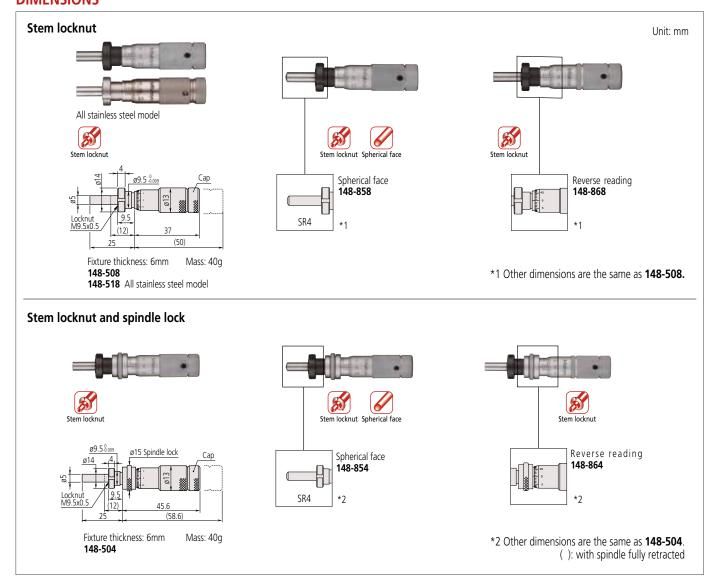
	Metric							
	Order No.	Range	Accuracy	Stem dia.	Stem	Spindle end	Special features	
	148-503				Plain		Standard	
	148-513				гіані		Stainless steel throughout	
	148-508				W/ clamp nut	Flat		
	148-506				Plain*			
	148-504		±2µm		W/ clamp nut*		Standard	
b	148-853				Plain	Spherical		
	148-854	0 - 13mm			W/ clamp nut*	(SR4)		
	148-863	0 - 1311111			Plain		Reverse reading	
	148-864				W/ clamp nut*	Flat	neverse reading	
	148-518**				W/ clamp nut		Stainless steel throughout	
	148-858**				W/ clamp nut	Spherical (SR4)	Standard	
	148-866**				Plain*	Flat	Reverse reading	
Ī	148-856**				Plain*	Spherical (SR4)	Standard	
	148-868**				W/ clamp nut	Flat	Reverse reading	

	Order No.	Range	Accuracy	Stem dia.	Stem	Spindle end	Special features		
Ī	148-501						Standard		
İ	148-511**				Plain		Stainless stee throughout		
	148-507**			.375"/	W/ clamp nut				
	148-505	05"/	±.0001"/		Plain*				
	148-502	12.7mm	±0.003mm		W/ clamp nut*		Standard		
	148-851				Plain	Spherical			
Ī	148-852				W/ clamp nut*	(SR4)			
	148-861				Plain	Flat	Reverse		
i	148-862				W/ clamp nut*	Flat	reading		
Ī	* with spindle lock ** made-to-order models								

DIMENSIONS



DIMENSIONS



CAD download service at Mitutoyo web site

Series 149 **Micrometer Heads**

Small Standard Type with Carbide-Tipped Spindle A small, 15mm-stroke standard micrometer head featuring a carbide-tipped spindle and useful variations including a reverse reading option.

SPECIFICATIONS

- Measuring range: 0 15mm Resolution: 0.01mm
- Accuracy: $\pm 2\mu m$
- Measuring face: Material: Carbide tip Hardness: 90HRA or

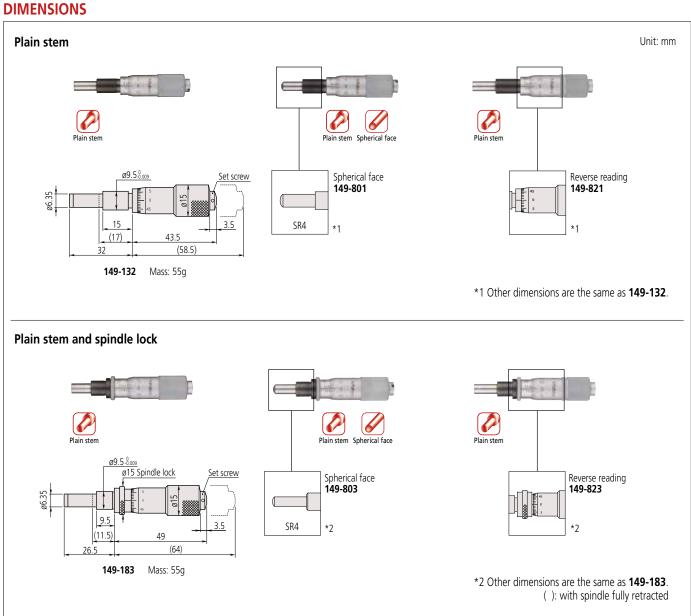
Scale finishing: Satin-chrome plated

Metric							
Order No.	Range	Accuracy	Stem dia.	Stem	Spindle end	Graduation	
149-132	. 5			Plain			
149-131				W/ clamp nut	Flat		
149-183				Plain*	(carbide tip)	Standard	
149-184				W/ clamp nut*		Statitualu	
149-801				Plain	Spherical		
149-802	0 -	±2µm	9.5mm	W/ clamp nut	(SR4)(carbide tip)		
149-821	15mm	±Ζμιιι	9.311111	Plain	Flat	Reverse	
149-822				W/ clamp nut	(carbide tip)	reading	
149-803**				Plain*	Spherical	Standard	
149-804**				W/ clamp nut*	(SR4)(carbide tip)	Statitualu	
149-823**				Plain*	Flat	Reverse	
149-824**				W/ clamp nut*	(carbide tip)	reading	

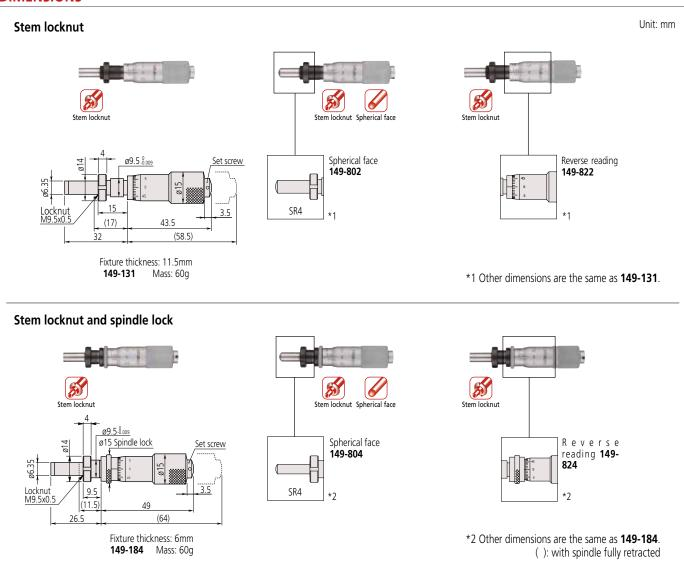
^{*} with spindle lock ** made-to-order models

Inch						
Order No.	Range	Accuracy	Stem dia.	Stem	Spindle end	Graduation
149-148				Plain		
149-147				W/ damp nut	Flat	
149-185***				Plain*	(carbide tip)	Standard
149-182	0 ["/	. 0001"/	.375"/	W/ clamp nut*		Stariuaru
149-811	05"/ 12.7mm	±.0001"/ ±0.003mm		Plain	Spherical (SR4)	
149-812	12./11111	±0.003111111	9.525111111	W/ clamp nut	(carbide tip)	
149-831**				Plain	Flat	Reverse
149-832**				W/ clamp nut	(carbide tip)	reading
149-181**				Plain*	(carbide up)	Standard

^{*} with spindle lock ** made-to-order model *** w/rachet (149-181) is available



DIMENSIONS



CAD download service at Mitutoyo web site

Series 150 **Micrometer Heads**

Medium-sized Standard Type

Most popular small micrometer heads with a measuring range of 25mm. The wide variety of models enables a good match to the application to be

SPECIFICATIONS

Measuring range:0 - 25mm Resolution:

(0.001mm for models with vernier)

Accuracy: $\pm 2 \mu m$

 Measuring face: Material: Alloy tool steel (Only long spindle model

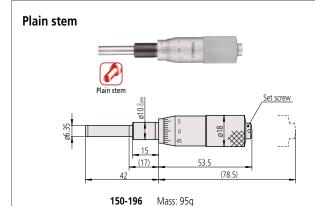
is alloy tool steel) Hardness: 90HRC or more (Only long spindle model is 60HRC or more) Lapped

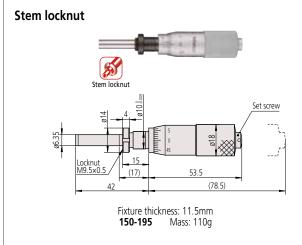
Scale finishing: Satin-chrome plated

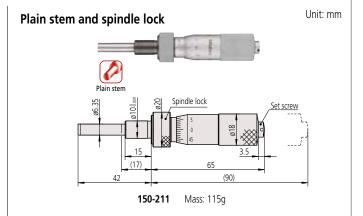
ı	Metric							Inch											
Ī	Order No.	Range	Accuracy	Stem dia.	Stem	Spindle end	Special features	Order No.	Range	Accuracy	Stem dia.	Stem	Spindle end	Special features					
	150-192				Plain			150-208				Plain							
	150-191				W/ clamp nut	Flat		150-207				W/ clamp nut							
-	150-209				Plain*	(carbide tip)	Standard	150-213**				Plain*	(carbide tip)	Standard					
	150-210				W/ clamp nut*			150-214**				W/ clamp nut*		Stariuaru					
-	150-801				Plain	Spherical (SR4)		150-811				Plain	Spherical (SR4)						
	150-802				W/ clamp nut	(carbide tip)		150-812				W/ clamp nut	(carbide tip)						
-	150-821				Plain		Reverse	150-831				Plain		Reverse					
	150-822				W/ clamp nut		reading	150-832				W/ clamp nut		graduation					
	150-190				Plain			150-206	0 - 1"/	±.0001"/	.375"/	Plain		W/vernier					
	150-189				W/ clamp nut		W/vernier	150-205**) - 25.4mm	±0.003mm	9.525mm			(.0001")/					
	150-183**	:	-25mm ±2µm	mm ±2µm	±2µm	±2µm	±2µm		Plain*	Flat	(0.001mm)	150-215**				Plain*	Flat	(0.003mm)***	
	150-184	0 - 25mm						±2µm	±2µm	±2µm	10mm		(carbide tip)		150-216**				
	150-196						Plain			150-198				Plain	l.				
	150-195				W/ clamp nut		w/o ratchet	150-197				W/ clamp nut	-	w/o ratchet stop					
	150-211				Plain*		stop	150-217**				Plain*							
-	150-212				W/ clamp nut*			150-218**				W/ damp nut*							
	150-219				Plain	Flat	Long spindle	150-221**				Plain	Flat	Long spindle					
-	150-220				W/ clamp nut	C ' (CD 4)		150-222**	I I deal			W/ clamp nut		J 1					
	150-803**					Spherical (SR4)	Standard	* with spindl	e lock **	made-to-d	order mod	ieis ***	graduatioi	n in inch only					
	150-804**				W/ clamp nut*	(carbide tip)	Da												
-	150-823**				Plain*	Flat	Reverse												
	150-824**					(carbide tip)	reading												
	150-223** 150-224**				Plain* W/ clamp nut*	Flat	Long spindle												

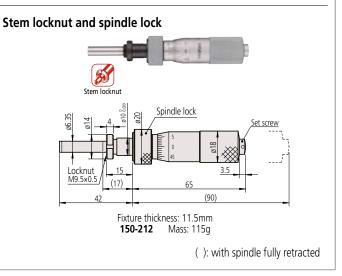
150-208 150-207 150-213** 150-214** 150-811 150-812 150-831 150-832				Plain W/ clamp nut Plain* W/ damp nut* Plain W/ clamp nut Plain W/ clamp nut	Flat (carbide tip) Spherical (SR4) (carbide tip)	Standard Reverse graduation
150-206 150-205** 150-215** 150-216** 150-198 150-197 150-217** 150-218**	0 - 1"/ 0 - 25.4mm	±.0001"/ ±0.003mm	.375"/ 9.525mm	Plain W/ damp nut Plain* W/ damp nut* Plain W/ clamp nut Plain* W/ damp nut V/ damp nut	Flat (carbide tip)	W/vernier (.0001")/ (0.003mm)*** w/o ratchet stop
150-221** 150-222**				Plain W/ clamp nut	Flat	Long spindle
* with spind	le lock **	made-to-	order mod	lels ***	graduatio	n in inch only

DIMENSIONS





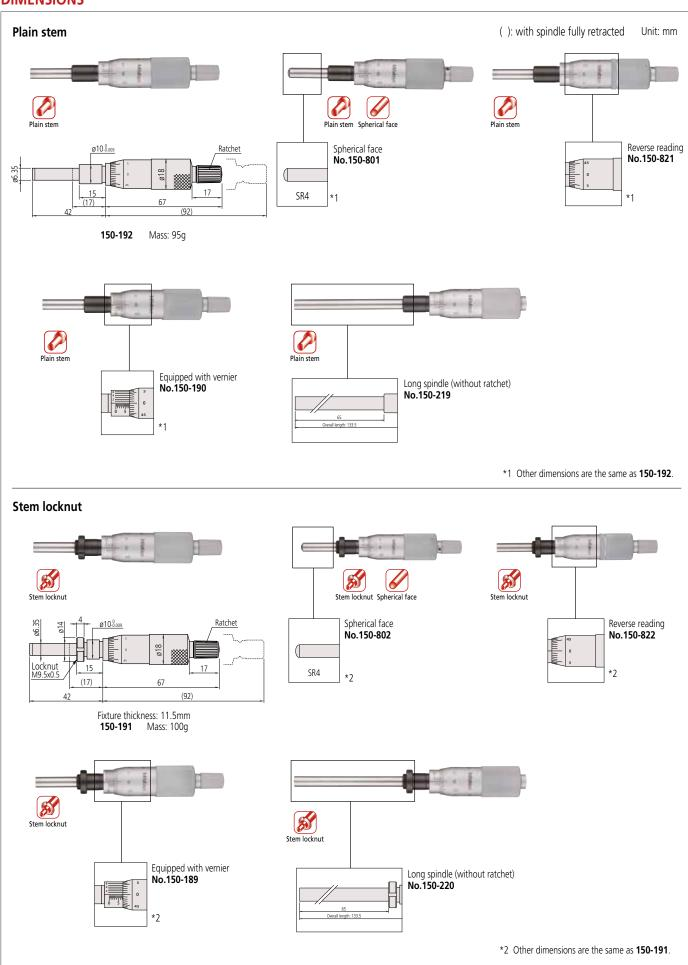




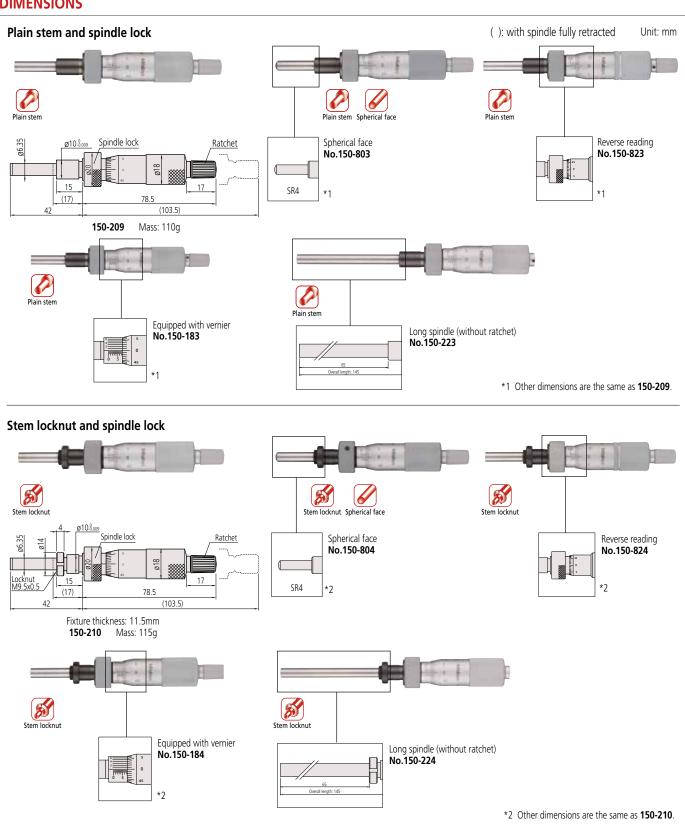
CAD download service at Mitutoyo web site

^{*} with spindle lock ** made-to-order models

DIMENSIONS



DIMENSIONS



CAD download service at Mitutoyo web site



Series 151 Medium-sized Standard Type Micrometer Heads with 8mm diameter spindle

Micrometer heads with a spindle diameter of 8mm, which can sustain the most heavy-duty use among universal types.

SPECIFICATIONS

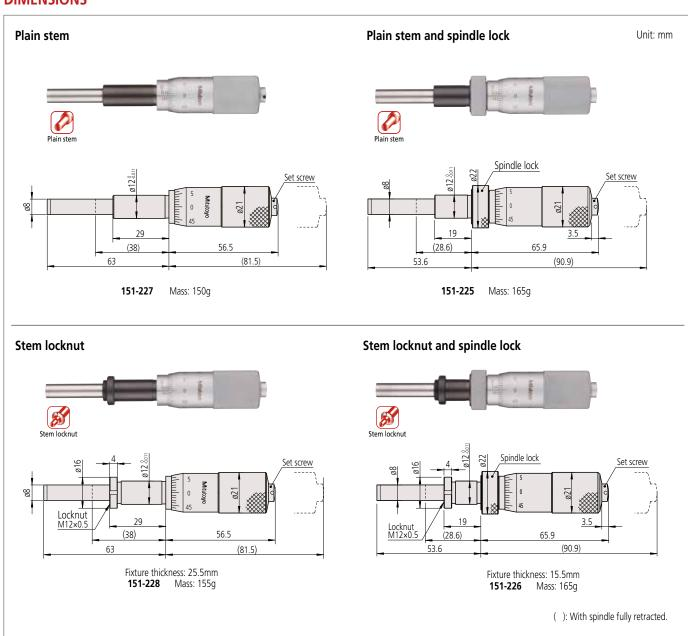
- Measuring range: 0 25mm, 0 50mmResolution: 0.01mm
 - (0.001mm for models with vernier)
- Accuracy: ±2µm (25mm range)
 ±4µm (50mm range)
 Measuring face: Material: Carbide tip
- Measuring face: Material: Carbide tip Hardness: 90HRA or more Lapped
- Scale finishing: Satin-chrome plated

Metric						
Order No.	Range	Accuracy	Stem dia.	Stem	Spindle end	Special features
151-224	0 - 25mm			Plain		
151-223				W/ clamp nut	<u>t</u>	_
151-214**				Plain*		_
151-213**				W/ clamp nut*		
151-222				Plain		
151-221		±211m		W/ clamp nut		W/ vernier
151-212**	0 - 2311111	±Ζμιιι		Plain*		(0.001mm)
151-211**			12mm	W/ clamp nut*	Flat (carbide tip)	
151-227				Plain		
151-228				W/ clamp nut		w/o ratchet
151-225				Plain*		stop
151-226				W/ clamp nut*		
151-256				Plain		
151-255	0 - 50mm	±/lum		W/ clamp nut		
151-260		±+μпп		Plain		w/o ratchet
151-259				W/ clamp nut		stop

Inch	ı					
Order No.	Range	Accuracy	Stem dia.	Stem	Spindle end	Special features***
151-240				Plain		
151-239				W/ clamp nut		_
151-238				Plain		W/ vernier
151-237	0 - 1"/	±.0001"/		W/ clamp nut	Flat	(.0001")/ (0.003mm)
151-241**	25.4mm	±0.003mm	1,	Plain*	(carbide	w/o ratchet stop
151-242**				W/ clamp nut*	tip)	w/o ratchet stop
151-243**				Plain*	пр/	w/o ratchet stop
151-244**				W/ clamp nut*		(.0001")/ (0.003mm)
151-272	0 - 2"/	±.0002"/		Plain		
151-271	50.8mm	±0.005mm		W/ clamp nut		

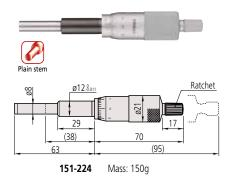
* with spindle lock ** made-to-order models *** Graduation in inch only

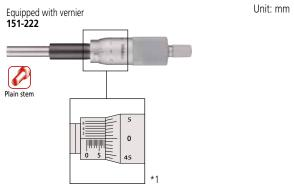
DIMENSIONS



DIMENSIONS

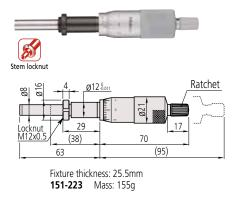







*1 Other dimensions are the same as 151-224.

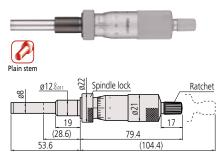
Stem locknut





*2 Other dimensions are the same as **151-223**.

Plain stem and spindle lock

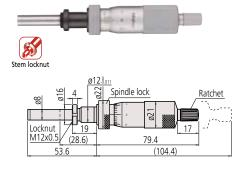


151-214 Mass: 160g

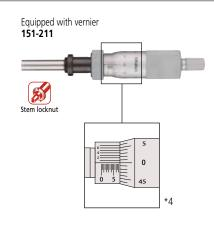


*3 Other dimensions are the same as 151-214.

Stem locknut and spindle lock

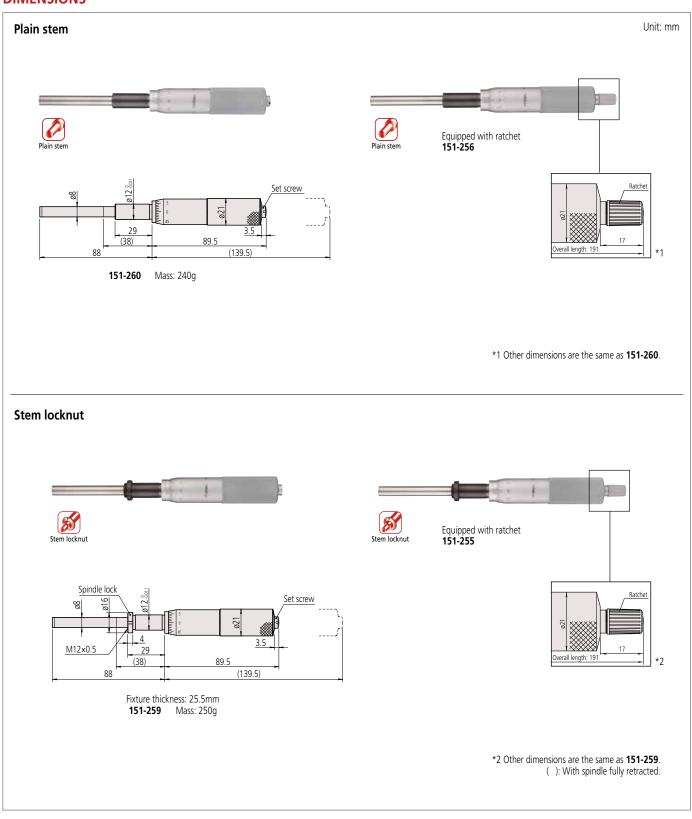


Fixture thickness: 15.5mm **151-213** Mass: 165g



*4 Other dimensions are the same as **151-213**. (): With spindle fully retracted.

DIMENSIONS



CAD download service at Mitutoyo web site

Series 110 **Micrometer Heads**

Differential Screw Thread Translator (Extra-Fine Feed) Type

Provides 10-20X finer feed than standard heads.

Differential screw mechanisms enable ultra-fine feed and resolution for ultra-precise positioning and adjustment applications. The dual-thimble arrangement on 110-502/4 models provides coarse and fine adjustment on the same head.

SPECIFICATIONS

• Scale finishing:

Fixture thickness:

• Measuring face: Material: Carbide tip (110-502/504 are hardened tool steel) Hardness: 90HRC or more (Only 110-502/504 are 60HRC or more Lapped Satin-chrome plated 9.5mm (recommended) (Only 110-502/504 are

11.5mm)

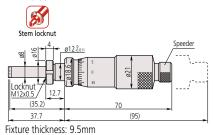
Metric							
Order No.	Range	Graduation	Accuracy**	Stem dia.	Stem	Spindle end	Graduation features
110-101	0 - 2.5mm	0.001mm	±5µm/±1.5µm				Standard
110-102	0 - 2.3111111	0.0001mm	πομπν±1.5μπ			Flat	Fine
110-105		0.001mm		12mm	w/	(carbide tip)	Standard
110-106	0 - 1mm	0.0001mm	±3µm/±1.5µm				Fine
110-107	0 - 1111111	0.001mm	1 πομιίνπ 1. ομιίι		nut	Spherical (SR10)	Standard
110-108		0.0001mm			Hut	(carbide tip)	Fine
110-502	Thimble (fine) 0 - 0.2mm	Thimble (fine) 0.0005mm	±3µm/±1.5µm	9.5mm		Spherical	Dual scales; 0.2mm
110-302	Thimble (coarse) 0 - 13mm	Thimble (coarse) 0.01mm	πομπίετι.υμπι	اااااال.و		(SR3)	fine-feed range

Inch _	ı								
Order No.	Range		Graduation***		Accuracy**	Stem dia.	Stem	Spindle end	Graduation features
110-111	005"/ 0 - 1 .	27mm	.00002" / 0.0005mm		±.00025"/±.00006"/				Standard
110-112	0 .03 /0 - 1.2711111		.000005" / 0.0001mm		±0.006mm/±.0.002mm		w/	Flat (carbide tip)	Fine
110-115*	0 02"/ 0 0 500 mm		.00002" / 0.0005mm .000005" / 0.0001mm		±.00015"/±.00006"/	.5"/ 12.7mm			Standard
110-116*					±0.004mm/±0.002mm				Fine
110-117*	002 /0 - 0.	Judilili	.00002" / 0.0005mm		20.00411111/20.002111111		clamp	Spherical (SR10)	Standard
110-118*			.000005" / 0.0001mm					(carbide tip)	Fine
110-504	I Inimnia (tina) I	0006"/ 0-0.152mm	Thimble (fine)	.00002"/ 0.0005mm	±.00015"/±.00006"	.375"/ 9.525mm		Spherical	Dual scales; 0.2mm /.006" fine-
)5"/)-12.7mm	Thimble (coarse) .001"/ 0.025mm		±0.006mm/±0.002mm	.575 / 9.525		(SR3)	feed range
* made-to-	order models **	Wide range /	narrow range	*** Gradua	tion in inch only				

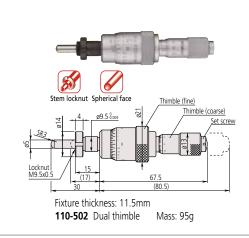
DIMENSIONS

- Differential movement mechanism with double spindle.
- Non-rotating spindle.Fixture thickness: 9.5mm

Equipped with vernier



110-101, 110-102 Equipped with vernier Mass: 150g




- Differential movement mechanism with double spindle.
- Non-rotating spindle. • Fixture thickness: 9.5mm

Equipped with vernier 3

Fixture thickness: 9.5mm

110-105, 110-106 Equipped with vernier Mass: 150g

(72.5)



Unit: mm

CAD download service at Mitutoyo web site

Series 148 **Micrometer Heads**

Fine Spindle Feed of 0.1mm/rev

Provides 5X finer feed than standard heads.

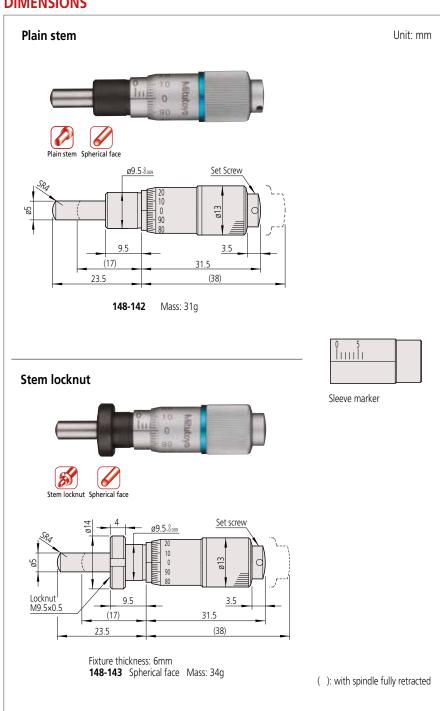
The spindle thread of 0.1mm (0.5mm for standard types) per revolution enables very precise feeding and positioning. This type can also replace standard heads in many applications where space-saving is important (see diagram below). Stem diameter and range compatibility enables heads 148-142/43 and 148-342/43 to be drop-in replacements for the 0-6.5mm range Short Body heads (148-301/02/03/04/05/06/13/14 and inch equivalents) shown on page 18; similarly 148-242/43 for the 0-6.5mm range Small/Ultra-small heads (148-201/03/05/07/09/11) shown on pages 16/17; and 148-244/45 for the 0-5mm range Small/Ultra-small heads (148-215/6) shown on pages 16/17.

SPECIFICATIONS

- Measuring face: Material: Alloy tool steel Hardness: 60HRC or more Lapped
- Fixture thickness: 6mm (148-142/143/342/343) 4mm (148-242/243/244/245)
- Scale finishing: Satin-chrome plated

Metric	_												
Order No	. Range	Graduation	Accuracy	Stem dia.	Stem	Spindle end	Spindle pitch	Special features					
148-142					Plain								
148-143			±2µm	9.5mm	w/ clamp nut	Spherical (SR4)		_					
148-342	0 - 6.5mm	m 0.002mm	0.002mm	0.002mm	0.002mm	0.002mm	0.002mm		9.311111	Plain	Sprierical (SN4)		Thicker & shorter thimble
148-343	0 - 0.311111						w/ clamp nut		0.1mm	Thicker & shorter thirlible			
148-242				6mm	Plain	Spherical (SR3)	0.1111111						
148-243			±5µm	OIIIIII	w/ clamp nut	Sprierical (SK3)		Small thimble diameter					
148-244	0 - 5mm	- 5mm 0.004mm	Ξυμιιι	3.5mm	Plain	Spherical (SR1.5)		Siriali triirible diarrieter					
148-245	0 - 3111111	0.00411111		ااااااد.د	w/ clamp nut	Sprierical (Six1.3)							

DIMENSIONS



Spindle pitch





Pitch = 0.1mm Pitch = 0.5mm

Applications

- Semiconductor-wafer positioning machinery and optical component alignment units, etc.
- Precision X-Y table positioning

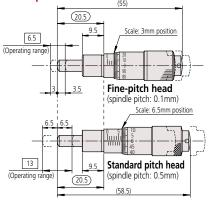


· Precision adjustment of mirror in holder



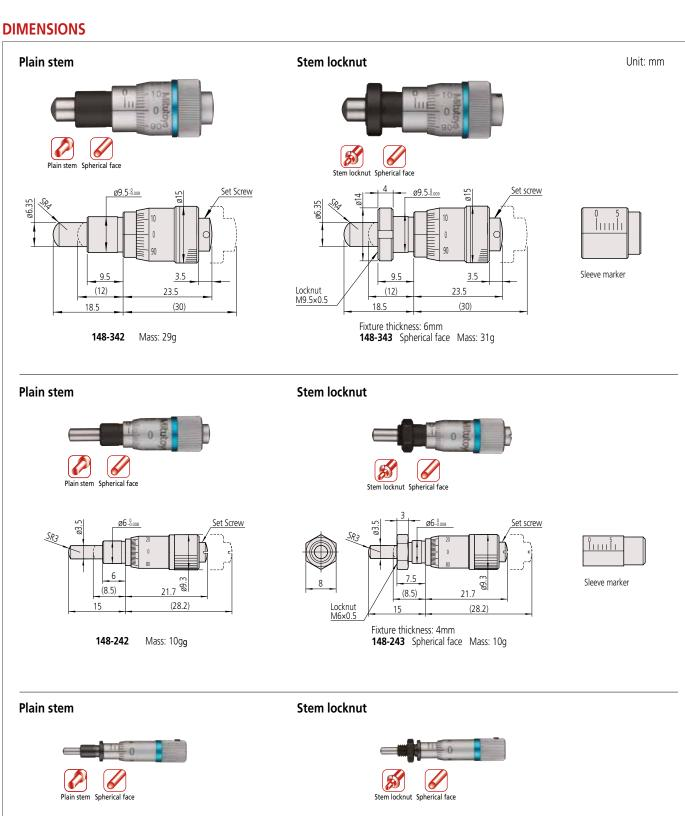


Comparison of mounting dimensions between a fine-pitch head and a standard-pitch head at the mid-range travel position.

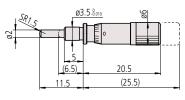


While the fine-pitch micrometer head has a measuring range of 6.5mm, the standard head has a larger range of

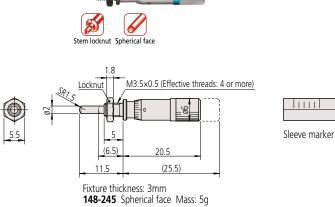
When replacing a standard head, the fine-pitch type can use the common range in the middle of the spindle travel. The standard and compact types of fine-pitch head are otherwise completely interchangeable.







148-244 Mass: 4g



Series 148 **Micrometer Heads**

Fine Spindle Feed of 0.25mm/rev

Provides 2X finer feed than standard head types.

The 0.25mm pitch thread on the spindle provides a 2X finer feed than standard for precise positioning applications. Miniature design is also useful in reducing size of fixtures. Stem diameter and range compatibility enables heads 148-132/33 to be drop-in replacements for all the 0-13mm range Small Standard heads shown on pages 20/21, and Short Body heads (148-307/08/09/10/11/12 and inch equivalents) shown on pages 18/19; similarly 148-322/23 for the 0-6.5mm range Short Body heads (148-301/02/03/04/05/06/13/14 and inch equivalents) shown on page 18.

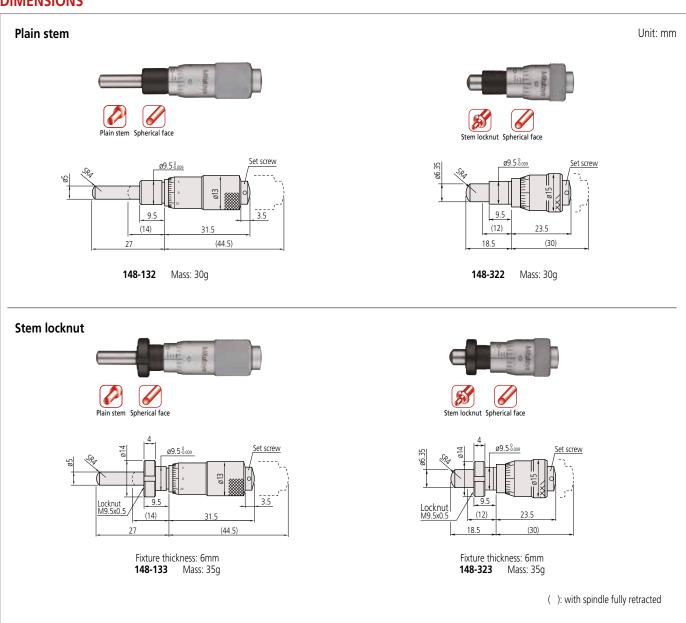
SPECIFICATIONS

- Measuring face: Material: Alloy tool steel Hardness: 60HRC or more Lapped
 Scale finishing: Satin-chrome plated

Scale Illistillig. Satiri-Cilioi
Fixture thickness: 6mm

Metric							
Order No.	Range	Graduation	Accuracy	Stem dia.	Stem	Spindle end	Spindle pitch
148-132	0 12mm			9.5mm	Plain		0.25mm
148-133	0 - 13mm	0.01mm	±2µm		w/ clamp nut	Spherical (SR4)	
148-322	0 - 6.5mm	0.01111111			Plain		
148-323	0 - 0.3111111				w/ clamp nut		

DIMENSIONS



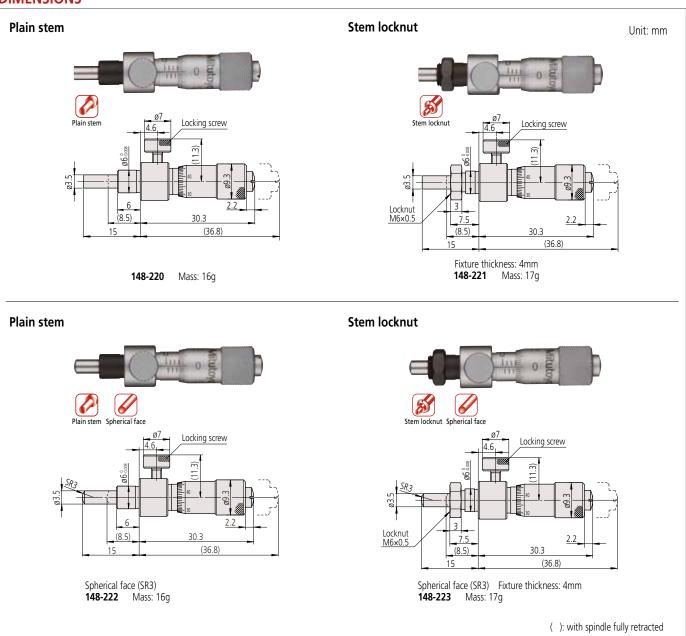
CAD download service at Mitutoyo web site

Series 148
Micrometer Heads

Locking-screw Type

A conveniently positioned thumbscrew is provided for those applications where the spindle has to be frequently locked and unlocked.

DIMENSIONS





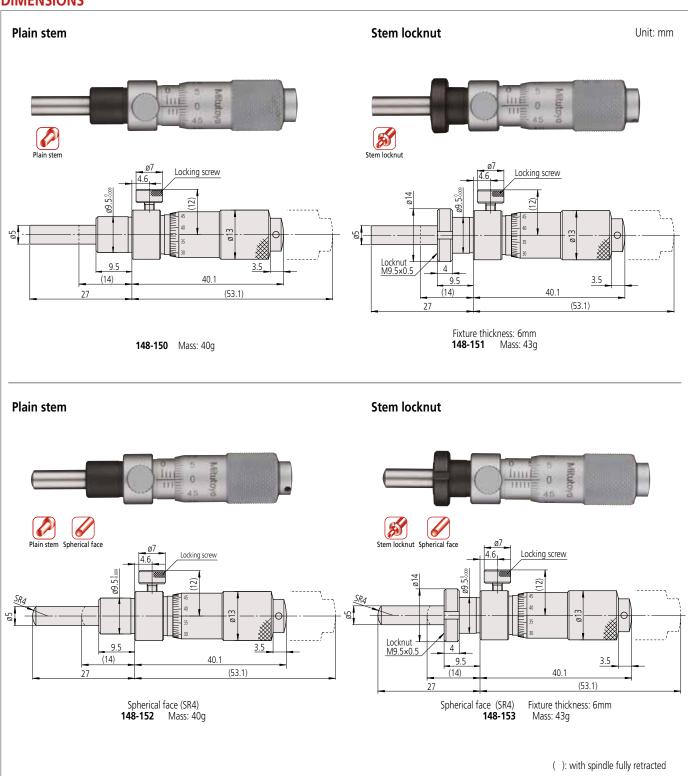
SPECIFICATIONS

JI ECII ICA	THOIV.	,					
Metric							
Order No.	Range	Graduation	Accuracy	Stem dia.	Stem	Spindle end	Graduation features
148-220					Plain	Flat	
148-221	0 - 6.5mm		±5µm	6mm	W/ clamp nut	Hat	
148-222	U- 0.3	0.01mm	±ομιιι	OIIIIII	Plain	Spherical	
148-223					W/ clamp nut	(SR3)	
148-150					Plain	Flat	
148-151	0 - 13mm				W/ clamp nut	Hat	Standard
148-152	0 - 13111111				Plain	Spherical	Stariuaru
148-153			±2µm	9.5mm	W/ clamp nut	(SR4)	
148-316	0 - 6.5mm		±Ζμιιι	ווווווכ.פ	Plain	Flat	
148-317					W/ clamp nut	Fidl	
148-318					Plain	Spherical	
148-319					W/ clamp nut	(SR4)	

Inch L							
Order No.	Range	Graduation*	Accuracy	Stem dia.	Stem	Spindle end	Graduation features
148-230 148-231	025"/ 6.35mm 05"/ 12.7mm 025"/ 6.35mm	.001"/ 0.025mm	±.00025"/ ±0.006mm	.25"/ 6.35mm	Plain W/damp nut	Flat	Standard
148-233					Plain W/dampnut	Spherical (SR3) Flat Spherical (SR4) Flat Spherical (SR4)	
148-160 148-161 148-162			±.0001"/ ± 0.003mm	.375"/ 9.525mm	Plain W/dampnut Plain		
148-163 148-326					W/damp nut Plain		
148-327					W damp nut Plain		
148-328	0.5511111				W/ clamp nut		

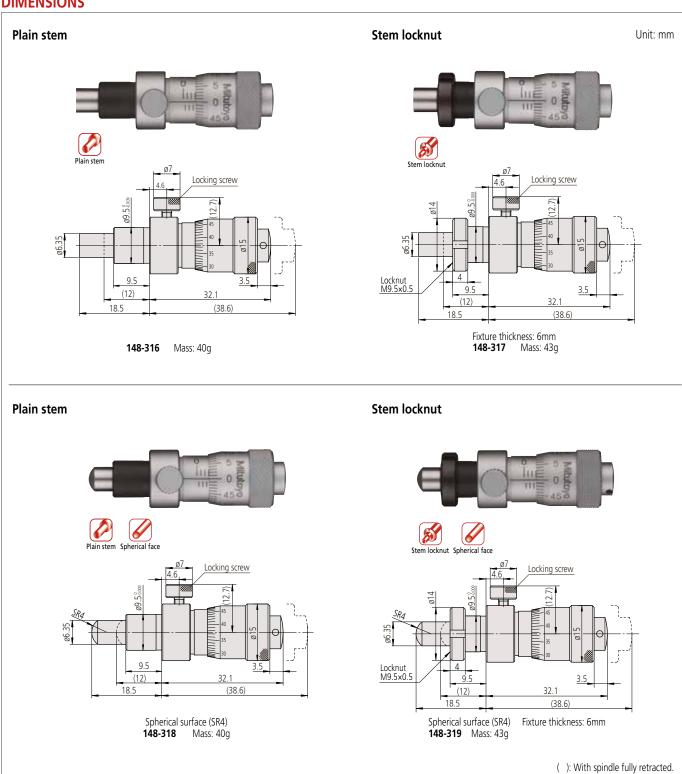
^{*} graduation in inch only

DIMENSIONS



CAD download service at Mitutoyo web site

DIMENSIONS



CAD download service at Mitutoyo web site

Series 153 Micrometer Heads

Non-rotating Spindle Type Micrometer heads featuring a non-rotating spindle for delicate workpieces.

The non-rotating spindle design suits applications where the twisting effect of the standard spindle is undesirable because of the risk of damage to delicate or polished workpiece surfaces.

SPECIFICATIONS

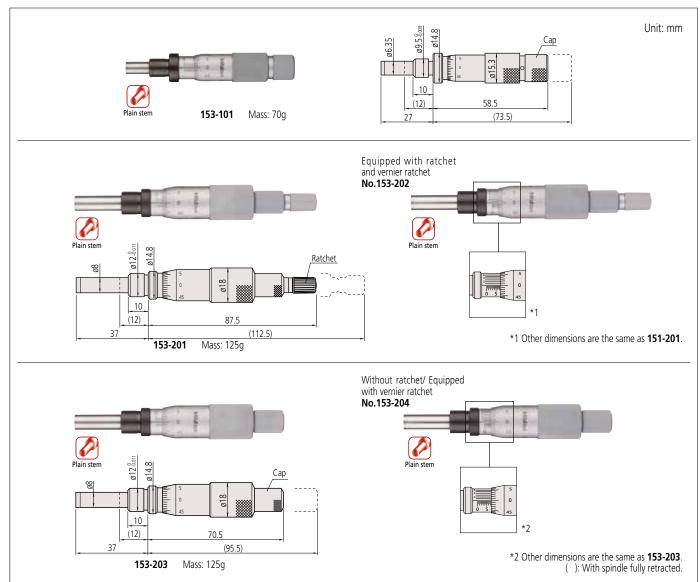
- Measuring face: Material: Carbide tip Hardness: 90HRA or more Lapped
- Scale finishing: Satin-chrome plated

ı	Metric									
	Order No.	Range	Graduation	Accuracy	Stem dia.	Stem	Spindle end	Spindle pitch	Graduation features	
Ī	153-101	0 - 15mm	0.01mm		9.5mm			0.5mm	Standard	
	153-201*	0 - 25mm	0.01111111		12mm	Plain	Flat (carbide		Standard	
	153-202*		0.001mm	±3µm			tip)		w/ vernier (0.001mm)	
	153-203		0.01mm						Standard	
	153-204		0.001mm						w/ vernier (0.001mm)	

Inc	:h	ı							
Or	der No.	Range	Graduation***	Accuracy	Stem dia.	Stem	Spindle end	Spindle pitch	Special features***
15	53-108**	05"/ 12.7mm	.001"/ 0.025mm		.375"/ 9.525mm				w/ vernier (.0001")/(0.003mm)
15	53-205*			±.00015"/		Plain	Flat (carbide	.025"/ 0.635mm	Standard
15	53-206* 53-207	0 - 1"/ 25.4mm	.0001"/ 0.003mm	±0.004mm	.5"/	Plain	tip)		w/ vernier (.0001")/(0.003mm)
15	53-207		.001"/ 0.025mm		12.7mm				Standard
15	53-208		.0001"/ 0.003mm						w/ vernier (.0001")/(0.003mm)

^{*} with ratchet stop ** made-to-order model *** Graduation in inch only

DIMENSIONS



CAD download service at Mitutoyo web site

Series 152 Micrometer Heads

Quick Spindle Feed of 1mm/rev

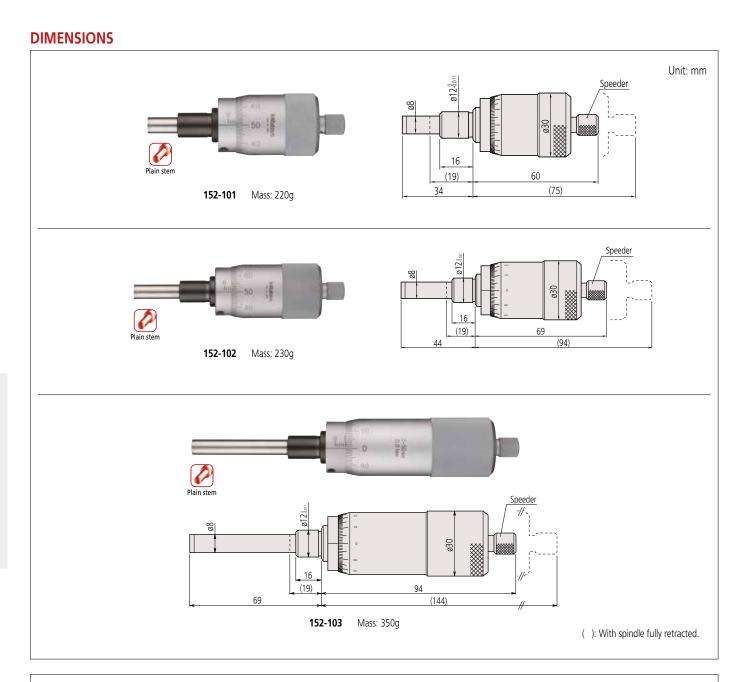
2X faster feedrate than standard provides quicker positioning.

The 1mm-pitch thread on the spindle provides a 2X faster feed than standard for applications needing quick positioning, and the simple scale avoids the possibility of making a 0.5mm reading error. The larger screw thread also provides greater load-bearing capacity than does a standard head, which is useful when the head is used as a stop.

SPECIFICATIONS

- Measuring face: Material: Carbide tip Hardness: 90HRC or more Lapped
- Scale finishing: Satin-chrome plated

Metric	ı						
Order No.	Range	Graduation	Accuracy	Stem dia.	Stem	Spindle end	Spindle pitch
152-101	0 - 15mm		±2um				
152-102	0 - 25mm	0.01mm	πΖμιιι	12mm	Plain	Flat (carbide tip)	1mm
152-103	0 - 50mm		±4µm				



CAD download service at Mitutoyo web site

Large thimble type

Large thimble provides higher resolution and readability.

The use of a large-diameter thimble provides 5 times the resolution of standard types. Thanks to improvement in operability, even a small force rotates the thimble. The spindle feeds at the standard rate of 0.5mm/rev and the graduation schemes include a bidirectional option.

SPECIFICATIONS

- Measuring face: Material: Carbide tip Hardness: 90HRC or more Lapped
- Scale finishing: White anodized aluminium
 Fixture thickness: 22.5mm(recommended)

Metric								
Order No.	Range	Graduation	Accuracy	Stem dia.	Stem	Spindle end	Spindle pitch	Graduation features
152-283	0 - 10mm				w/ clamp nut			Standard
152-332	0 - 25mm	0.002mm	±2µm	12mm		Flat (carbide tip)	0.5mm	Stariuaru
152-348		0.002111111		12111111	Plain	Tiat (carbide tip)	0.511111	Bidirectional
152-380	0 - 50mm		±4µm					bidirectional

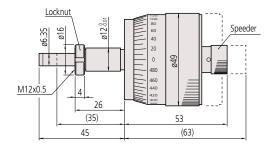
Inch	ı							
Order No.	Range	Graduation*	Accuracy	Stem dia.	Stem	Spindle end	Spindle pitch	Graduation features
	0 - 1"/ 25.4mm				w/ clamp put	Flat (carbide tip)	025"/ 0 625mm	Bidirectional
152-388	0 - 2"/ 50.8mm	0.003mm	± 0.003mm	12.7mm	w clamp nut	riat (carbide tip)	.023 /0.033111111	Didirectional

^{*} Graduation in inch only

DIMENSIONS

Unit: mm





Fixture thickness: 22.5mm **152-283** Mass: 190g

(): With spindle fully retracted.

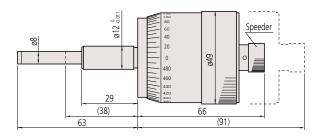
CAD download service at Mitutoyo web site

DIMENSIONS

Unit: mm

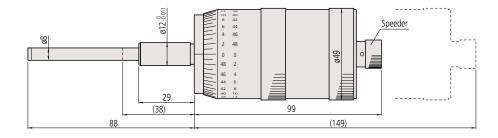






152-332 152-348 Bidirectional Mass: 310g





152-380 Mass: 460g

(): with spindle fully retracted

Series 152 **Micrometer Heads** XY-Stage type

Micrometer heads developed specifically for XY stages.

A spindle pitch of 1mm allows quick feeding and positioning. The large thimble provides excellent readability and operability, with the bidirectional thimble graduations being specifically arranged for reading from the same direction in XY-stage operation.

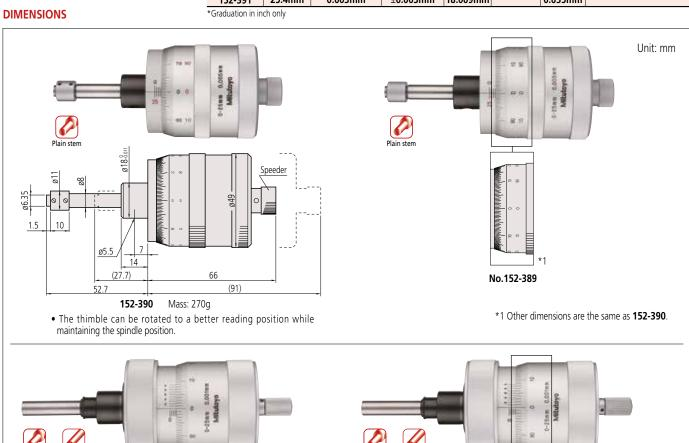
SPECIFICATIONS

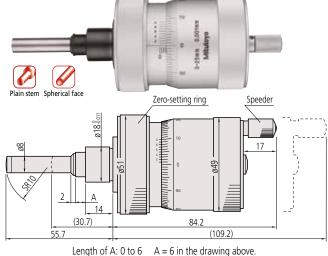
Measuring face: Material: Carbide tip (152-389/390/391/392 are alloy tool steel) Hardness: 90HRA or more (152-389/390/391/392 are 60HRC or more) Lapped

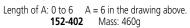
Scale finishing: White anodized aluminium

Metric							
Order No.	Range	Graduation	Accuracy	Stem dia.	Stem	Spindle pitch	Graduation features
152-390 152-389	0 - 25mm	0.005mm	+2um	18mm	Plain		for X-axis, bidirectional
152-402 152-401]	0.001mm Vernier graduation	±2µm			1mm	for X-axis, with Vernier

Inch							
Order No.	Range	Graduation*	Accuracy	Stem dia.	Stem	Spindle pitch	Graduation features
152-392	0 - 1"/	.0001"/	±.0001"/	.709"/	Plain	.025"/	for X-axis, bidirectional
152-391	25.4mm	0.003mm	±0.003mm	18.009mm	гіані	0.635mm	ioi A-axis, biullectional







• The zero-setting ring allows spindle movement without thimble position change for easy zero setting.



*2 Other dimensions are the same as 152-402. (): With spindle fully retracted.

CAD download service at Mitutoyo web site

Series 197 **Micrometer Heads**

Long Stroke Non-rotating Spindle Long stroke head with non-rotating spindle and large diameter thimble.

A large-diameter head offering twice the stroke and feedrate of standard heads for excellent operability combined with a non-rotating spindle to suit those applications where the twisting effect of the standard spindle is undesirable.

SPECIFICATIONS

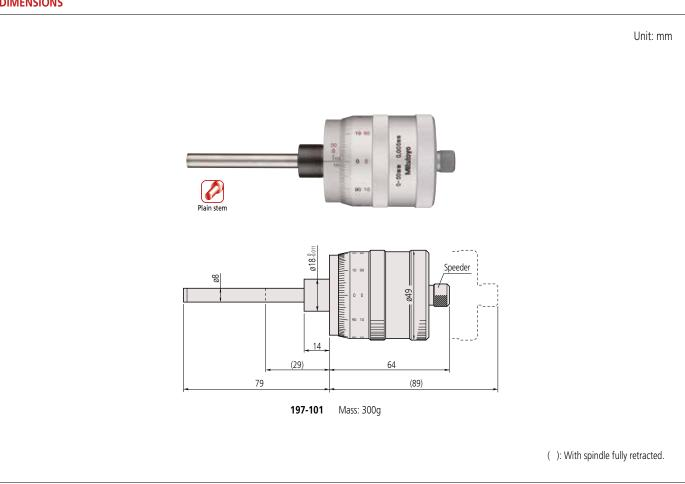
- Measuring face: Material: Carbide tip Hardness: 90HRA or more Lapped
- Scale finishing: White anodized aluminium

wetric -								
Order No.	Range	Graduation	Accuracy	Stem dia.	Stem	Spindle end	Spindle pitch	Graduation
197-101	0 - 50mm	0.005mm	±5µm	18mm	Plain	Flat (carbide tip)	1mm	Bidirectional

	inch								
1	Order No.	Range	Graduation*	Accuracy	Stem dia.	Stem	Spindle end	Spindle pitch	Graduation
Ī	197-201	0 - 2"/ 50.8mm	.0002 "/ 0.005mm	±.0001"/ ±0.003mm	.709"/ 18.009mm	Plain	Flat (carbide tip)	.05"/ 1.27mm	Bidirectional

* Graduation in inch only

DIMENSIONS



CAD download service at Mitutoyo web site

Series 153 Micrometer Heads

High Accuracy and Resolution

High-accuracy and high-resolution micrometer heads.

A large thimble, non-rotating spindle head that provides higher accuracy and resolution than standard types for high-accuracy applications. The spindle feeds at the standard rate of 0.5mm/rev and the graduation scheme is bidirectional.

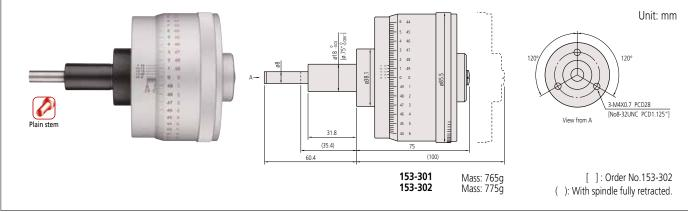
SPECIFICATIONS

- Measuring face: Material: Carbide tip Hardness: 90HRA or more Lapped
- Scale finishing: White anodized aluminium

Metric								
Order No.	Range	Graduation	Accuracy*	Stem dia.	Stem	Spindle end	Spindle pitch	Graduation features
153-301	0 - 25mm	0.0005mm	±1/±0.5µm	18mm	Plain	Flat (carbide tip)	0.5mm	Bidirectional
Inch								
Order No.	Range	Graduation**	Accuracy*	Stem dia.	Stem	Spindle end	Spindle pitch	Graduation features
153-302	0 - 1"/ 25.4mm	.00001"/ 0.0003mm	±.00005"/±.00003"/ ±0.001mm/±0.0008mm	.75"/ 19.05mm	Plain	Flat (carbide tip)	.025"/ 0.635mm	Bidirectional

DIMENSIONS

* Wide range / narrow range ** Graduation in inch only



Series 250

Micrometer Heads

Digit Counter Type

* Graduation in inch only

A mechanical-digit display head.

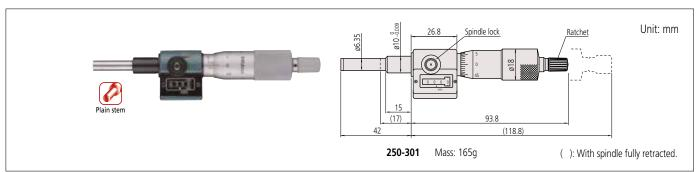
A mechanical counter type of head that offers easy digital reading with no battery needed. Counter resolution is 0.01mm and there is a graduated sleeve for finer work. The spindle feeds at the standard rate of 0.5mm/rev.

SPECIFICATIONS

- Measuring face: Material: Carbide tip Hardness: 90HRC or more Lapped
- Scale finishing: Satin-chrome plated

250-312	0 - 1"/ 0 - 25.4mm	.0001"/ 0.003mm	±.0001"/ ±0.003mm	.375"/ 9.525mm	Plain	Flat (carbide tip)	.025"/ 0.635mm	Vernier scale
Order No.	Range	Graduation*	Accuracy	Stem dia.	Stem	Spindle end	Spindle pitch	Graduation features
Inch	i							
250-301	0 - 25mm	0.01mm	±2µm	10mm	Plain	Flat (carbide tip)	0.5mm	_
Order No.	Range	Graduation	Accuracy	Stem dia.	Stem	Spindle end	Spindle pitch	Graduation features
Metric								

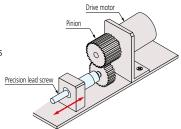
DIMENSIONS



CAD download service at Mitutoyo web site

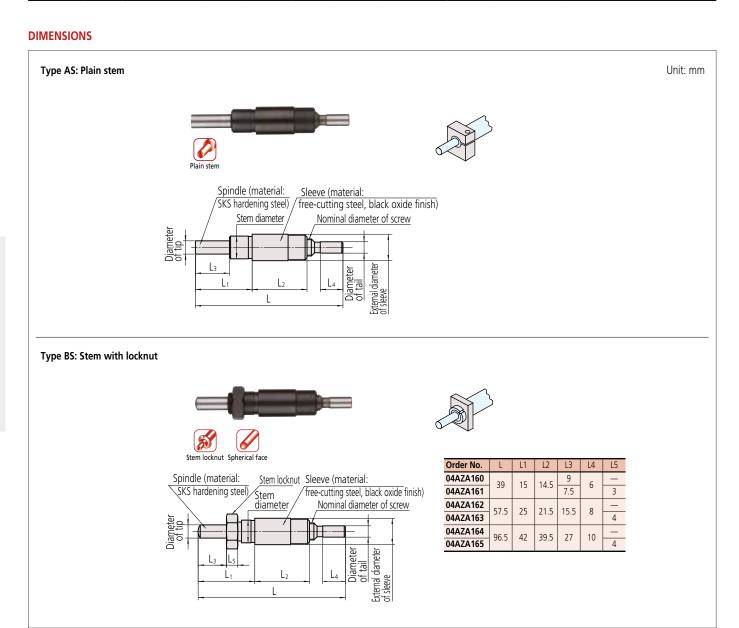
Precision Leadscrews

- Mitutoyo manufactures simple and less expensive precision leadscrews for precise positioning mechanisms and fine-feed mechanisms, in addition to standard micrometer heads.
- Mitutoyo also manufactures leadscrews with special specifications, such as 0.25mm pitch, as well
 as those with the standard 0.5mm feed pitch and with dimensions and forms that meet customer's
 requirements
- Durability: 100-thousand operations are guaranteed (use condition: 4 kg load; 2 kg for AS-6.5 and BS-6.5)
- Main applications:
- Precision feed stages
- Fine adjustment of optical elements (mirrors, prisms)
- Fiber optic centering devices
- Various assembly and adjustment jigs



SPECIFICATIONS

Order No.	Model	Stroke (mm)	Feed pitch (mm)	Feed accuracy (µm)	Stem diameter (mm)	Tip diameter (mm)	Tail diameter (mm)	Screw nominal diameter	Sleeve diameter (mm)	Measuring face	Mass	Others
04AZA160	AS-6.5	6.5		±5	0	ø3.5	0	M4.5 x 0.5	ø7		10g	
04AZA161	BS-6.5	0.5		ΞJ	ø6 _{-0.008}	د.ده	ø3 _{-0.01}	1V14.5 X U.5	10/	 Uardonad	11g	AG. 51
04AZA162	AS-13	10	0.5		0.50	αE	= 0		ø10.5	Hardened		 AS type: Flat spindle tip without nut BS type: Spherical spindle tip with nut
04AZA163	BS-13	13	0.5	±2	ø9.5 _{-0.009}	ø5	ø5 _{-0.012}	M7 2E v O E	5.010		30g	bs type. Sprierical spiritie tip with flut
04AZA164	AS-25	25		±Ζ	.400	ø6.35 ø	- 0	M7.35 x 0.5	ø12	ø12 Carbide	61g	
04AZA165	BS-25	23			ø10 _{-0.009}		ø6 _{-0.015}		אוע	Carbide	64g	





Micrometer Heads Mounting Fixtures

Manufacturing brackets to mount micrometer heads for each particular application can be laborious and costly.
 Mitutoyo offers various types of fixtures for micrometer heads to meet a wide range of applications. These fixtures are made of nickel-plated cast iron.

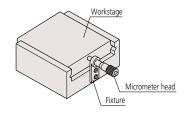


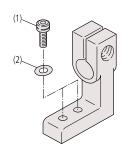
SPECIFICATIONS

Mounting hole size

Micrometer Head	Fixtures (Order No.)	Mounting hole size
148 Series		ø9.5×9.5 long for plain stem or stem locknut type micrometer heads
149 Series		ø9.5×15 long for plain stem or stem locknut type micrometer heads
150 Series		$\emptyset 10 \times 15$ long for plain stem or stem locknut type micrometer heads

^{*} Supplied with a socket head screw (M3 x 0.5 x 12) for fixtures to be used with a micrometer head without stem locknut (plain stem type micrometer head).





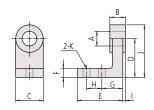
SPECIFICATIONS

Recommended socket head screws for the fixtures

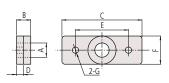
Fixtures (Order No.)	Socket head screw (1)	Washer (2)
303559, 303560, 303561, 303562, 303563, 303564, 303565, 303566	M3×0.5×8 M3×0.5×12	Small, Nominal dia.: 3 Small, Nominal dia.: 3
303568, 303569, 303570, 303571, 303572, 303573 303578, 303579, 303580, 303581, 303582, 303583	M4×0.7×10	Small, Nominal dia.: 4
303574, 303575 303584, 303585	M4×0.7×12	Small, Nominal dia.: 4

DIMENSIONS

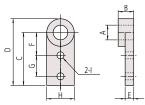
Fixtures for micrometer heads with stem locknut



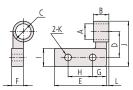
										(Un	it: mm)
Order No.	Α	В	C	D	E	F	G	Н		J	K
303559	ø9.5	6	15	20	24	5	11	8	0.5	27.5	ø3.4
303568	כ.פש	11 5	20	20	25	7	16	12	1 75	40	ø4.5
303578	ø10	ر.۱۱	20) 30	رر	/	10	12	1./3	40	ע.+.ט



						((Jnit: mm)
Order No.	Α	В	С	D	E	F	G
303561	ø9.5	6	40	3.5	30	15	ø3.4
303570	99.5	11.5	60	5.5	40	20	ø4.5
303580	ø10	11.5	00).5	40	20	W4.J

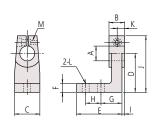


								(U	nit: mm)
Order No.	Α	В	С	D	E	F	G	Н	
303563	ø9.5	6	30	37.5	4.5	15	10	15	ø3.4
303572	כ.כש	115	40	50	6.5	18	15	20	ø4.5
303582	ø10	11.5	40	30	0.5	10	13	20	W4.5

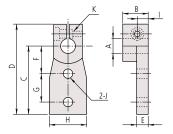


											(Unit:	mm)		
Order No.	Α	В	С	D	Е	F	G	Н		J	K	L		
303565	ø9.5	6		15	25		7.5	10	10	27.5	ø3.4	0.75		
303574		11 [11 5	11.5	ø15	20	40	8.5	10	20	15	35	ø4.5	1 25
303584	ø10	11.5		20	40		10	20	را	33	ر.بو	1.23		

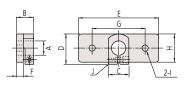
Fixtures for plain stem type micrometer heads



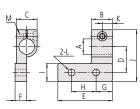
												(U	nit: mm)
Order No.	Α	В	C	D	Е	F	G	Н	Ι	J	K	L	G
303560	ø9.5	9	15	20	23	5	11	8	1.5	3.25	4.5	ø3.4	
303569	כ.פשן	14.5	20	30	35	7	16	12	2 25	1 25	7 25	ø4.5	M3×0.5
303579	ø10	14.5	20	30	رد	′	10	12	3.23	4.23	1.23	4.5	



										(l	Jnit: mm)
Order No.	Α	В	C	D	Е	F	G	Н		J	K
303564	ø9.5	9		4.25	4	15	10	15	4.5	ø3.4	
303573	ט.כש	14.5	30	5 25	6	1Ω	15	20	7.25	α/1.5	M3×0.5
303583	ø10			3.23	0	10	13	20	1.23	4.5	



										(Unit: mm)
Order No.	Α	В	С	D	Е	F	G	Н		J
303562	ø9.5	9		20	40	3	30	15	ø3.4	
303571	כ.כש	14.5	15	22.5	60	5	40	20	ø4.5	M3×0.5
303581	ø10	14.5		22.5	00	ر	40	20	۷4.5	

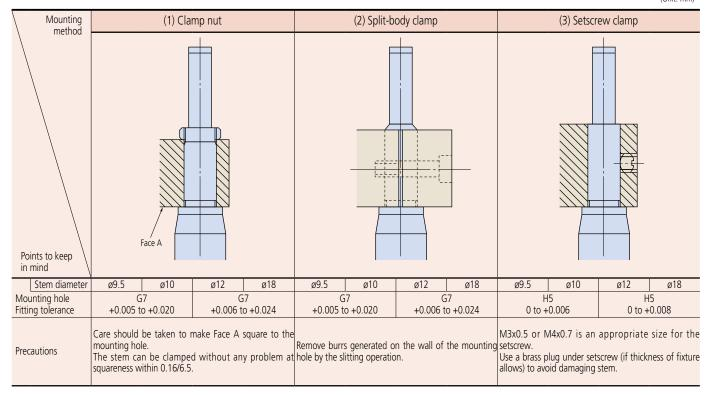


												(U	nit: mm)
Order No.	Α	В	C	D	E	F	G	Н		J	K	L	M
303566	ø9.5	9		15	25		7.5	10	10	32.5	4.5	ø3.4	
303575	כ.פשן	14.5	15	20	40	8.5	10	20	15	40	7 25	ø4.5	M3×0.5
303585	ø10	14.5		20	40		10	20	13	40	7.23	W4.J	



Guidelines for Self-made Fixtures

A micrometer head should be mounted by the stem in an accurately machined hole using a clamping method that does not exert excessive force on the stem. There are three common mounting methods as shown below. Method 3 is not recommended. Adopt methods (1) or (2) wherever possible.



Maximum Loading Capacity on Micrometer Heads

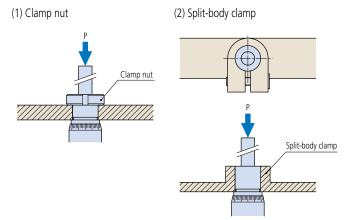
The maximum loading capacity of a micrometer head depends mainly on the method of mounting and whether the loading is static or dynamic (used as a stop, for example). Therefore the maximum loading capacity of each model cannot be definitively specified. Therefore the maximum loading capacity of each model cannot be definitively specified in the unit of N (kgf). The loading limits recommended by Mitutoyo (at less than 100,000 revolutions if used for measuring within the guaranteed accuracy range) and the results of static load tests using a small micrometer head are given below.

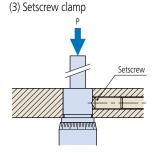
1. Recommended maximum loading limit

		Maximum loading limit
Standard type	spindle pitch: 0.5mm	Up to approx. 39.2N (4kgf)*
	Spindle pitch: 0.1mm/0.25mm	Up to approx. 19.6N (2kgf)
	Spindle pitch: 0.5mm	Up to approx. 39.2N (4kgf)
High-function type	Spindle pitch: 1.0mm	Up to approx. 58.8N (6kgf)
	Non-rotating spindle	Up to approx. 19.6N (2kgf)
	Series 110 micro-fine feed type (with a differential mechanism)	Up to approx. 19.6N (2kgf)

^{*} Up to approx. 19.6N (2kgf) only for Ultra small models

2. Static load test for micrometer heads (using 148-104/148-103 for this test)





Test method

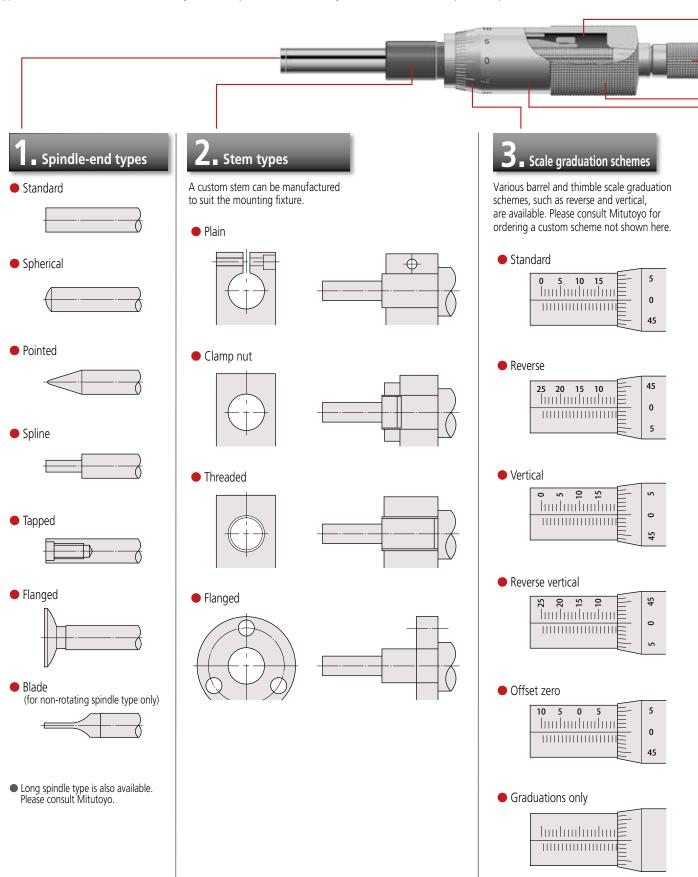
Micrometer heads were set up as shown and the force at which the head was damaged or pushed out of the fixture when a static load was applied, in direction P, was measured. (In the tests no account was taken of the guaranteed accuracy range.)

Mounting method	Damaging / dislodging load*
(1) Clamp nut	Damage to the main unit will occur at 8.63 to 9.8kN (880 to 1000kgf).
(2) Split-body clamp	The main unit will be pushed out of the fixture at 0.69 to 0.98kN (70 to 100kgf).
(3) Setscrew clamp	Damage to the setscrew will occur at 0.69 to 1.08kN (70 to 110kgf).

^{*} These load values should only be used as an approximate guide.

Custom-built Products (Product Example Introductions)

Micrometer heads have applications in many fields of science and industry and Mitutoyo offers a wide range of standard models to meet customers' needs. However, in those cases where the standard product is not suitable, Mitutoyo can custom build a head incorporating features better suited to your special application. Please feel free to contact Mitutoyo about the possibilities - even if only one custom-manufactured piece is required.




Customized micrometer heads can be offered even in one-off quantities. Do not hesitate to contact your nearest Mitutoyo sales office for details.

4 Logo engraving

A specific logo can be engraved as required.

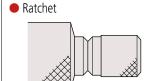
5 ■ Motor Coupling

Couplings for providing motor drive to a head can be designed.



6 Thimble mounting

Thimble mounting methods including a ratchet, setscrew, and hex-socket head screw types are available.



Setscrew



Hex-socket head screw





7 Spindle-thread pitch

Pitches of 1mm for fast-feed applications or 0.25mm for fine-feed can be supplied as alternatives to the standard 0.5mm. Inch pitches are also supported. Please consult Mitutoyo for details.

8 Lubricant for spindle threads

Lubrication arrangements can be specified by the customer.

9 All-stainless construction

All components of a head can be manufactured in stainless steel.

10 Simple packaging

Large-quantity orders of micrometer heads can be delivered in simple packaging for OEM purposes.

111 Spindle and nut (Precision feed screw)

The spindle can be used as a precision feed screw. The nut is machined in accordance with the specified dimensions.

For details, refer to "Precision Feed Screws" on page 45.

12 Accuracy inspection certificate

An accuracy inspection certificate can be supplied at extra cost. For detailed information, contact the nearest Mitutoyo Sales Office.



Whatever your challenges are, Mitutoyo supports you from start to finish.

Mitutoyo is not only a manufacturer of top quality measuring products but one that also offers qualified support for the lifetime of the equipment, backed up by comprehensive services that ensure your staff can make the very best use of the investment.

Apart from the basics of calibration and repair, Mitutoyo offers product and metrology training, as well as IT support for the sophisticated software used in modern measuring technology. We can also design, build, test and deliver bespoke measuring solutions and even, if deemed cost-effective, take your critical measurement challenges in-house on a sub-contract basis.



Find additional product literature and our product catalogue

www.mitutoyo.eu

Note: Product illustrations are without obligation. Product descriptions, in particular any and all technical specifications, are only binding when explicitly agreed upon.

MITUTOYO and MiCAT are either registered trademarks or trademarks of Mitutoyo Corp. in Japan and/or other countries/regions. Other product, company and brand names mentioned herein are for identification purposes only and may be the trademarks of their respective holders.



Mitutoyo Europe GmbH

Borsigstraße 8-10 41469 Neuss

Tel. +49 (0) 2137-102-0 Fax +49 (0) 2137-102-351

info@mitutoyo.eu www.mitutoyo.eu